

# WELCOME

### Q2/2013 Operation Result Meeting

**Apichart Leeissaranukul** 

**November 4, 2013** 

#### THAI STANLEY ELECTRIC PUBLIC COMPANY LIMITED

The completely integrated manufacturer of world class automotive lighting

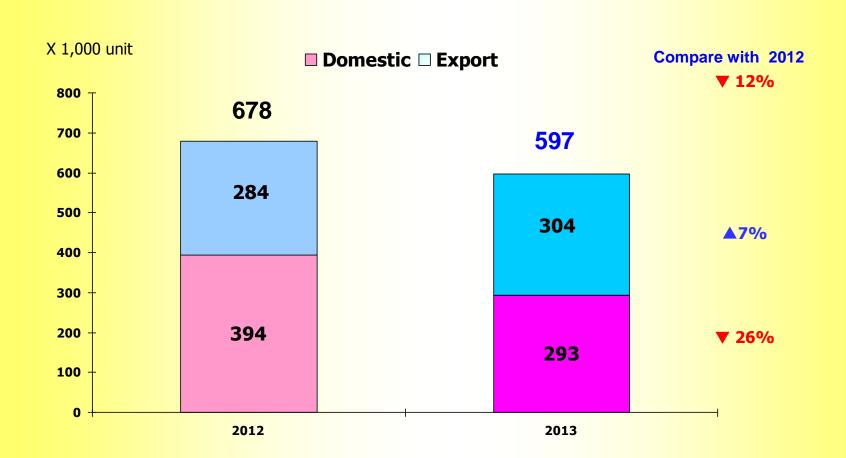


## **Agenda**

- 1. Market Trend 2013 (July September)
- 2. The 2st Quarterly 2013 Financial Statement
- 3. New Product

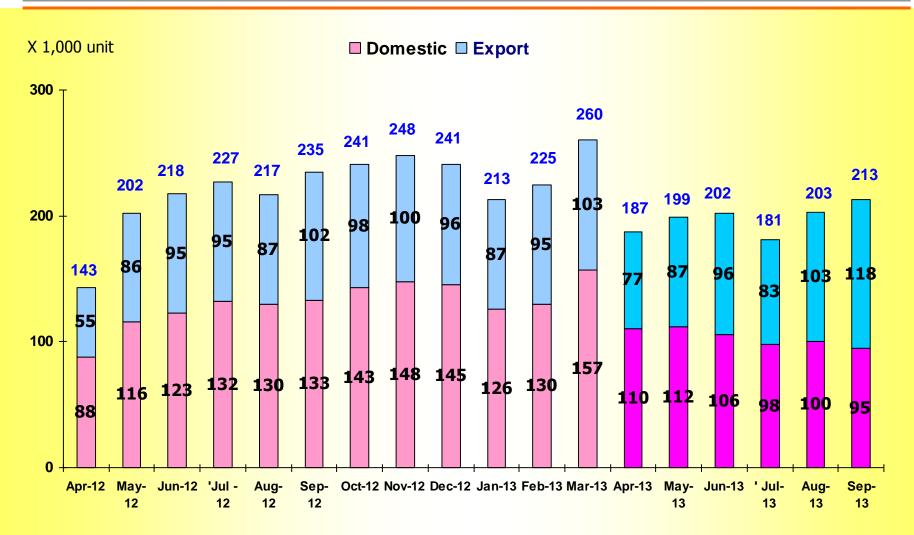


# 4W Market Sale 2013( July – September ) Domestic & Export



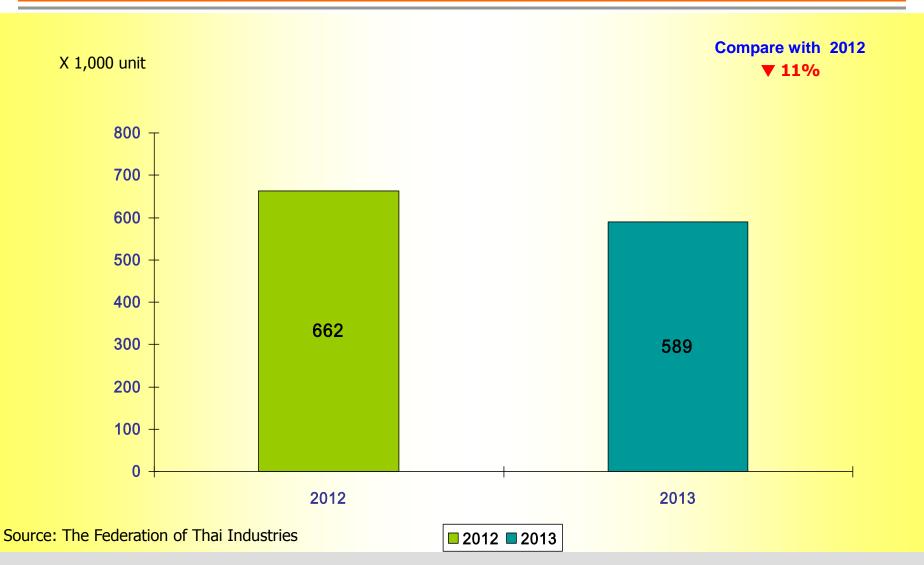


#### 4W Market Sale (Domestic & Export) (April 2012 – September 2013)



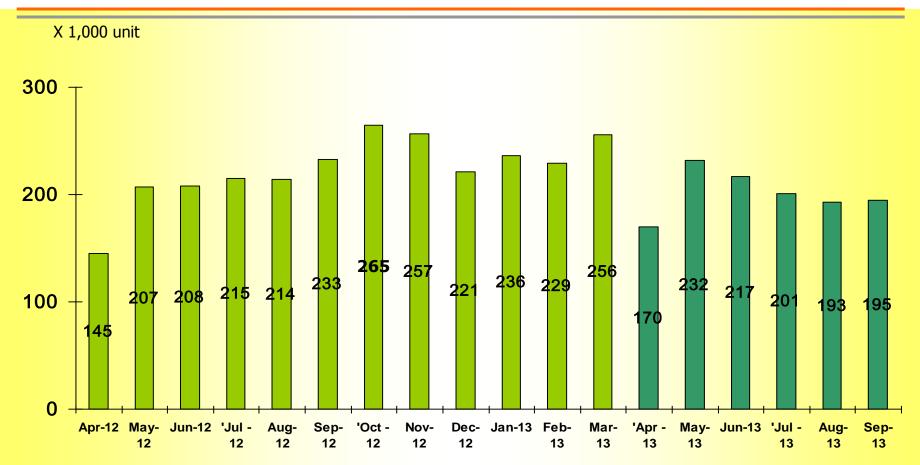


#### **4W Production (July – September 2013)**





# 4W Production (By Month) (April 2012 – September 2013)



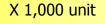


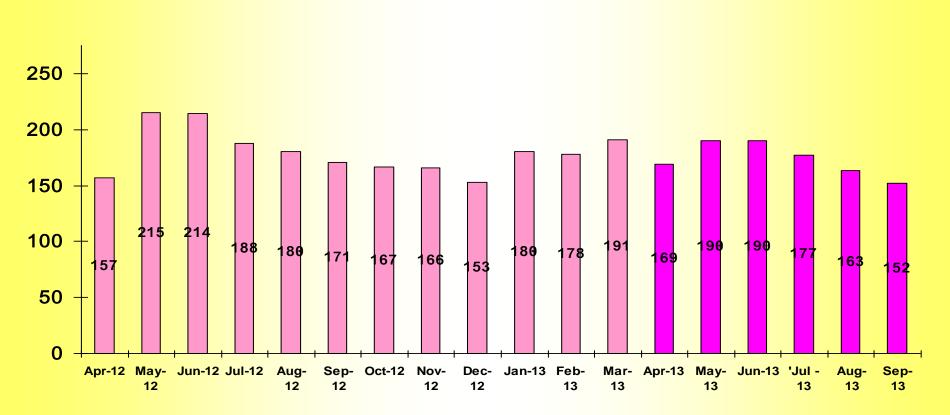
#### 2W Sales - Domestic (July – September 2013)





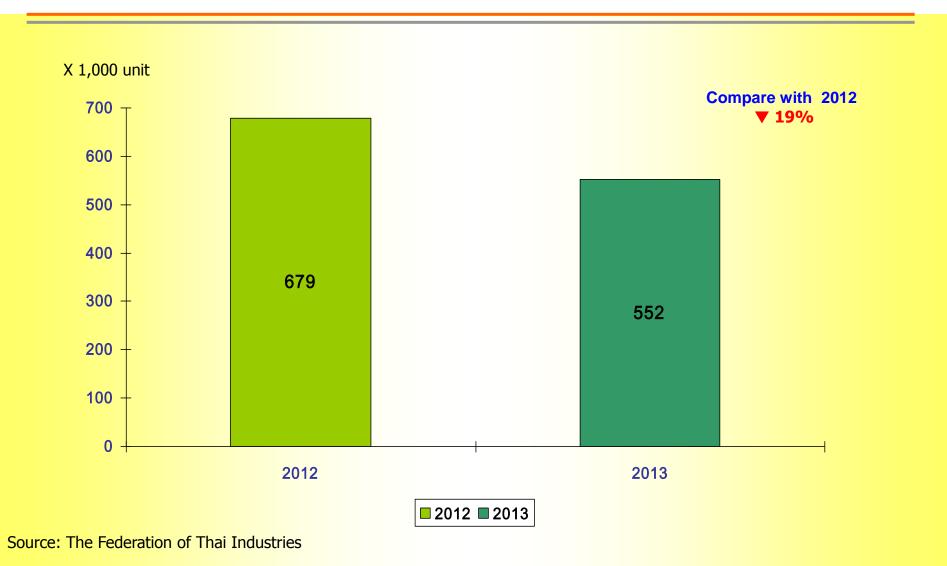
#### 2W Sale (By Month) April 2012 – September 2013







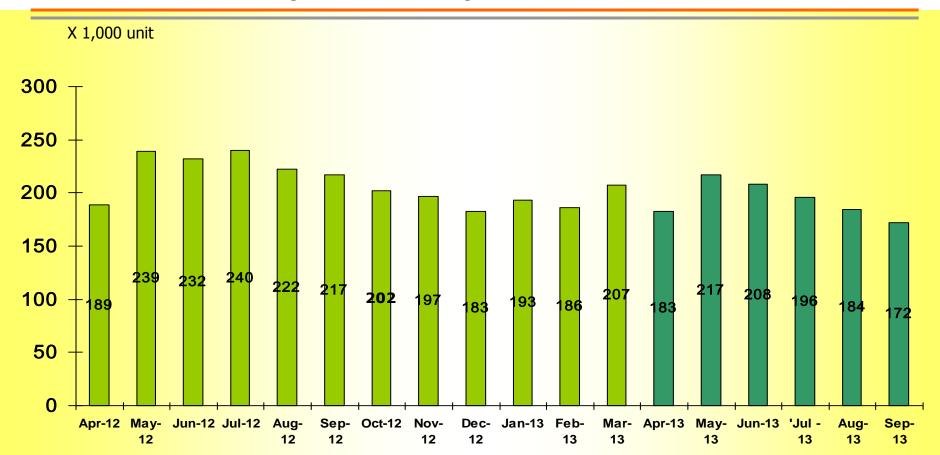
#### **2W Production (July – September 2013)**



THAI STANLEY ELECTRIC PUBLIC COMPANY LIMITED



# **2W Production (By Month) April 2012 – September 2013**





## **Agenda**

- 1. Market Trend 2013 (July September)
- 2. The 2<sup>nd</sup> Quarterly 2013 Financial Statement
- 3. New Product



#### **Balance Sheet**

The Equity Method	30 September 2013 MB)	31 March 2013 N(B)	Change %)
Current Assets	4,638.49	4,738.34	(2.11)
Total Assets	11,778.84	11,744.18	0.30
Current Liabilities	1,504.03	1,750.46	(14.08)
Total Liabilities	1,681.78	1,908.61	(11.88)
Shareholders' Equity	10,097.06	9,835.58	2.66
Total Liabilities and Shareholders' Equity	11,778.84	11,744.18	0.30



#### The Three Month Period

#### **Statement of Income**

The Equity Method	30 September 2013 MB)	30 September 2012 MB)	Change %)
Sales	2,585.19	2,868.01	9(.86)
Cost of sales	2,059.40	2,277.32	9.57)
Gross Profit	525.79	590.69	1(0.99)
Selling and Administrative expenses	193.55	216.47	1(0.59)
Share of profit from investments in associates	22.18	23.24	<b>4</b> (.56)
Profit before income tax	443.13	477.52	<b>7</b> (.20)
Net profit for the period	359.13	362.93	1(.05)

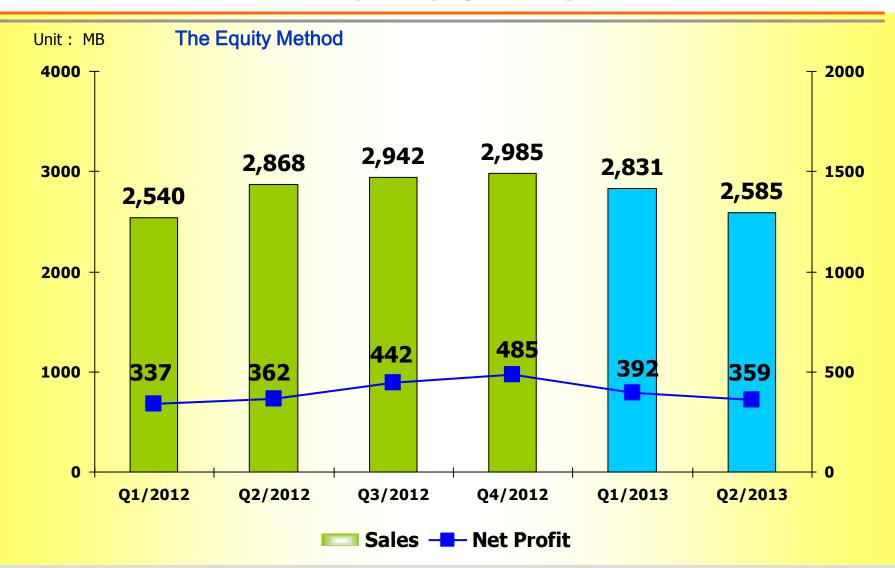
#### **Financial Statement – Statement of Income**



The Six Month Period	1 <sup>st</sup> Half 2013	1 <sup>st</sup> Half 2012	
The Equity Method	30 September 2013	30 September 2012	Change
	<b>M</b> B)	<b>M</b> B)	%)
Sales	5,416.35	5,407.68	0.16
Cost of sales	4,282.02	4,249.43	0.77
Gross Profit	1,134.34	1,158.24	<b>2</b> (.06)
Selling and Administrative expenses	399.27	431.22	7(.41)
Share of profit from investments in associates	53.69	50.52	6.27
Profit before income tax	933.51	913.61	2.18
Net profit for the period	750.70	699.90	7.26



#### **Analysis by Quarterly**





#### **Statement of Cash Flows**

The Equity Method	30 September 2013 MB)	30 September 2012 MB)
Net Cash by Operating Activities	1,414.49	1,032.40
Net Cash used in Investing Activities	5(03.06)	1(,128.61)
Net increasedecreases / Cash equivalents	394.25	3(26.08)
Cash / Cash equivalents at beginning of the period	1,706.83	1,707.85
Effects of Exchange rate changes	2.14	Q.31)
Cash / Cash equivalents at end of the period	2,103.23	1,381.46



## **Agenda**

- 1. Market Trend 2013 (July September)
- 2. The 2<sup>nd</sup> Quarterly 2013 Financial Statement
- 3. New Product

#### **Honda - Zoomer-X Naked A.T**





#### Honda Scoopy i (club 12)





#### **Honda - Dream (Super Cub)**





Tail Lamp Rear Turn Lamp

#### **Disclaimer**



This slides contain statements that constitute forward-looking statements, plans for the Future, management targets, etc. relating to the Company and its subsidiaries. These forward-looking statements are base on current assumptions of future events and trends, which may be incorrect and are subject to risks and uncertainties.

Actual result may differ materially from those in such forward-looking statements as a result of various factors.

Unless otherwise noted, the financial data contained in these materials are presented under Thai Accounting Standards (TAS). The company disclaims any obligation to update or to announce any revision to forward-looking statements to reflect future events or developments.

Information concerning financial institutions other than the company and its subsidiaries are base on publicly available information.

These materials do not constitute an invitation or solicitation of an offer to subscribe for or purchase any securities and neither this document nor anything contained herein shall form the basis for any contract or commitment whatsoever.

#### **Contact Investor Relations**



**Download: The presentation files at** 

www.thaistanley.com/Investor Relations/Analyst Meeting Presentation

For further questions, please contact:

**Ms.Rattanaporn Boonwong: Investor Relations** 

Tel: 662-581-5462-3 (10 lines) ext. 1164

Fax: 662-581-5397

E-mail: rattanaporn@stanley.co.th