

WELCOME

The 2012 Operation Result Meeting

Apichart Leeissaranukul

May 20, 2013

THAI STANLEY ELECTRIC PUBLIC COMPANY LIMITED

The completely integrated manufacturer of world class automotive lighting

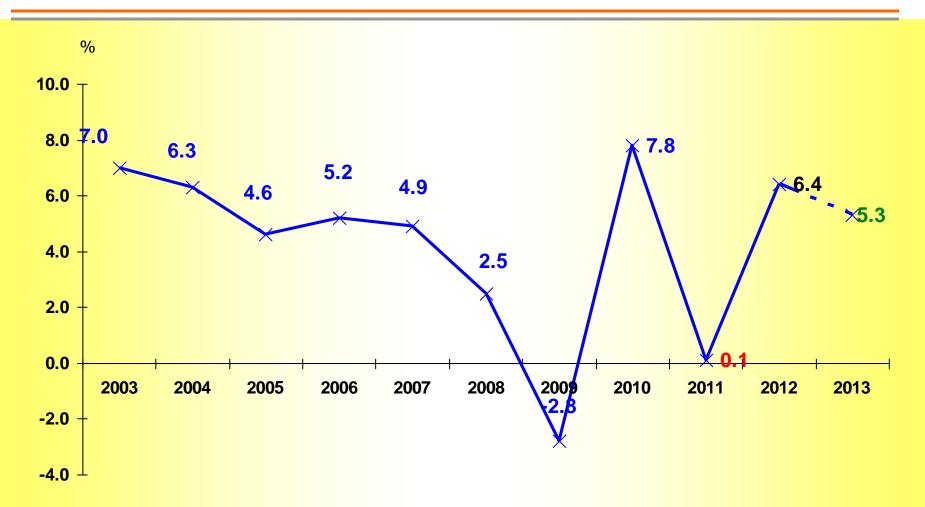


Agenda

- 1. Business Report 2012
- 2. The Fiscal Year 2012 Financial Statement
- 3. New Product (Jan Mar 2013)



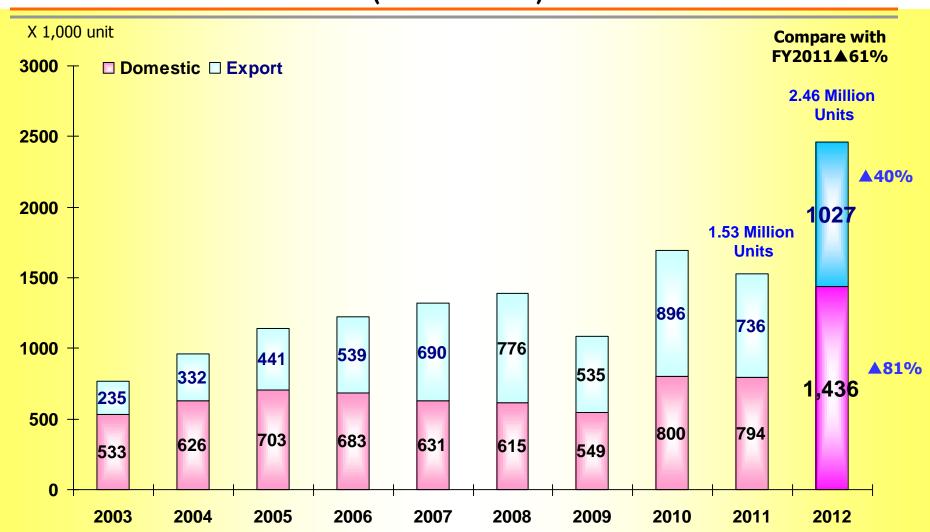
GDP Growth (2001 - 2013 (F))



Source: Office of National Economic and Social Development Board (www.nesdb.go.th)



4W Market Sale (Domestic & Export) (2003 – 2012)



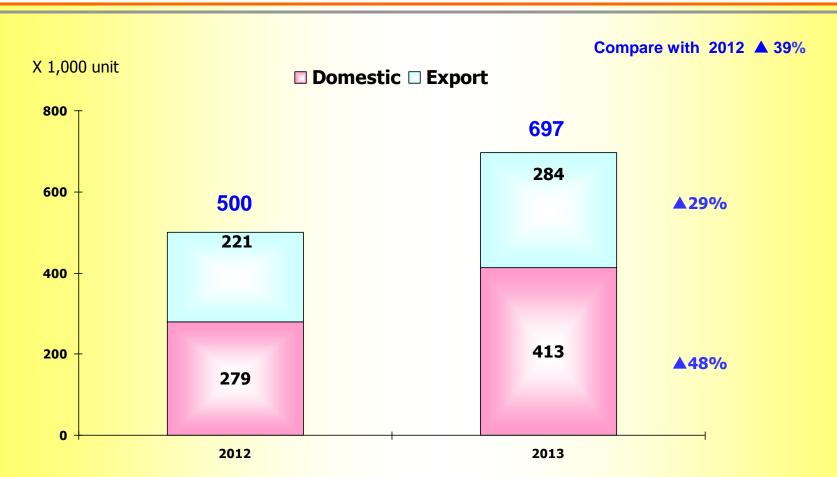


4W Market Sales (Domestic & Export) (2011 - 2012 by Quarterly)



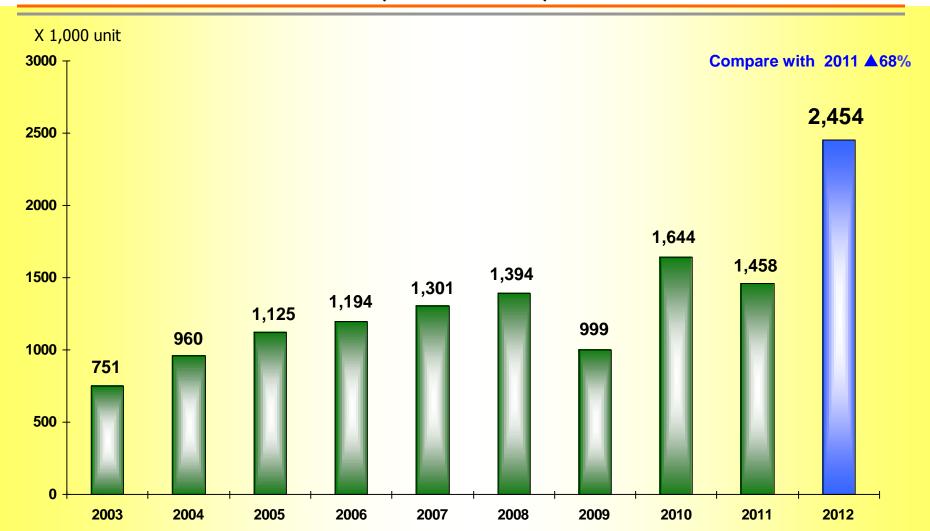


4W Market Sale 2013 (January – March) Domestic & Export



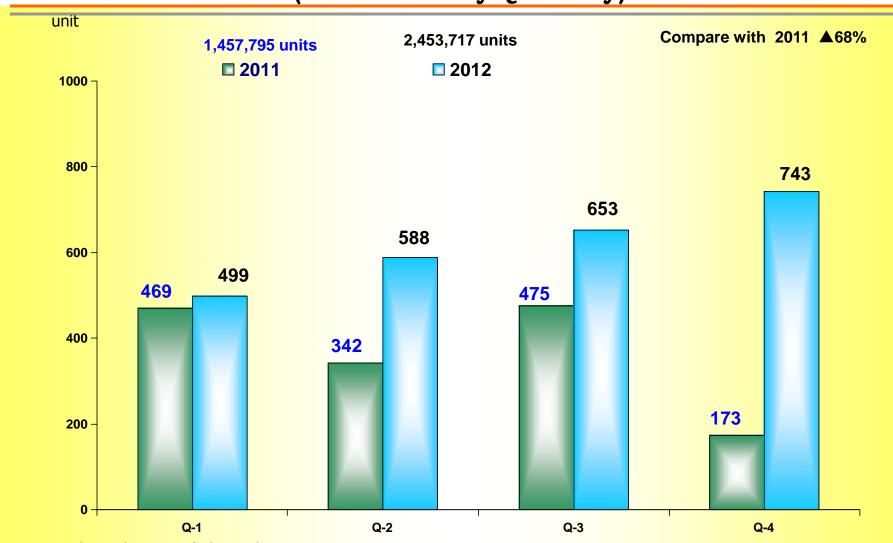


4W Productions (2003 – 2012)



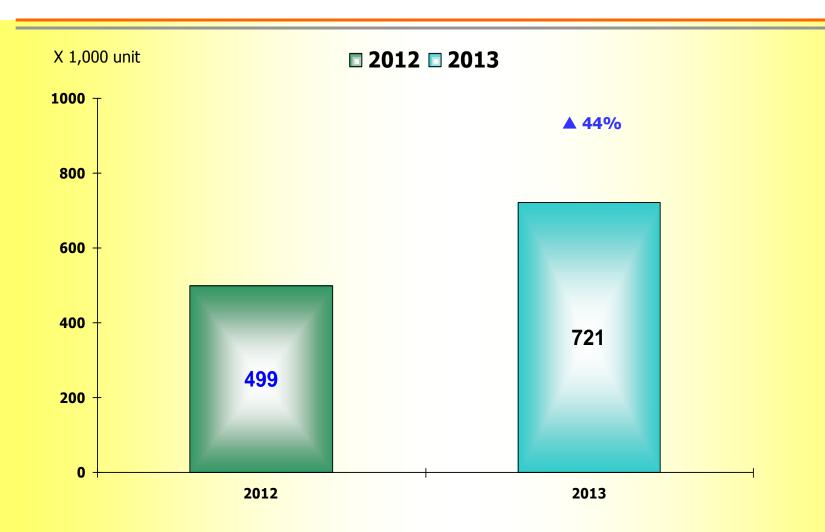


4W Production (2011 - 2012 by Quarterly)



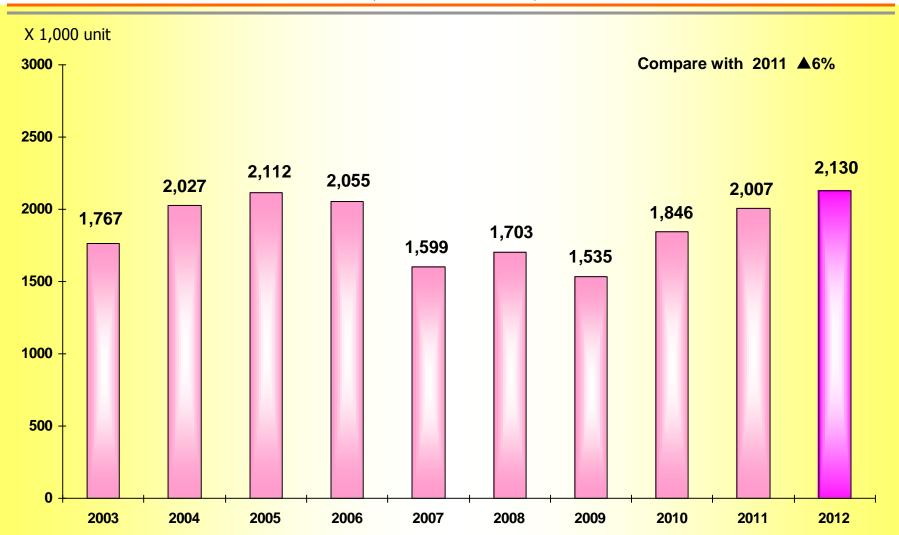


4W Productions 2013 (January – March)



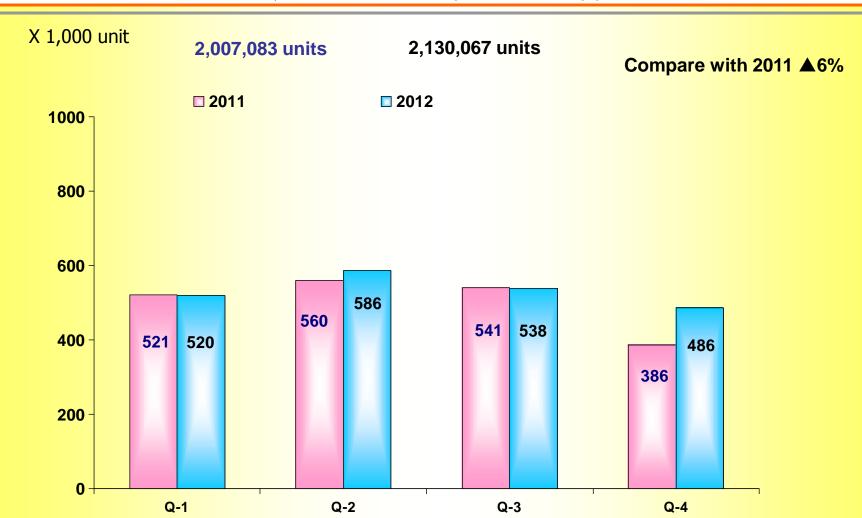


2W Market Sale (2003 – 2012)





2W Market Sales (2009 - 2012 by Quarterly)



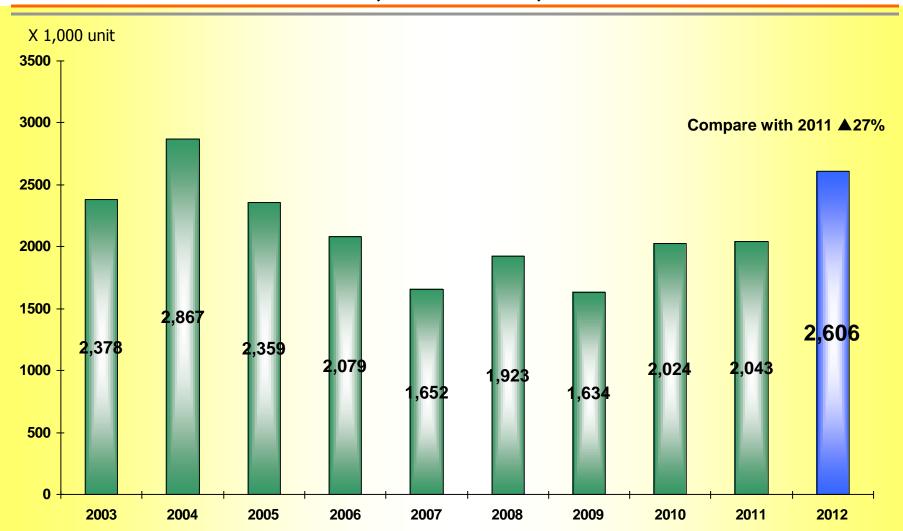


2W Market Sales 2013 - Domestic (January – March)



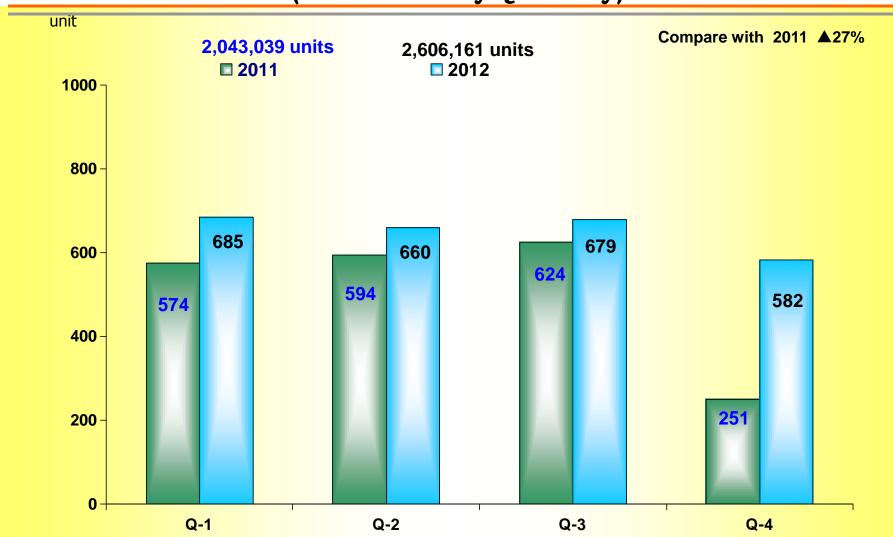


2W Productions (2003 – 2012)





2W Production (2011 - 2012 by Quarterly)

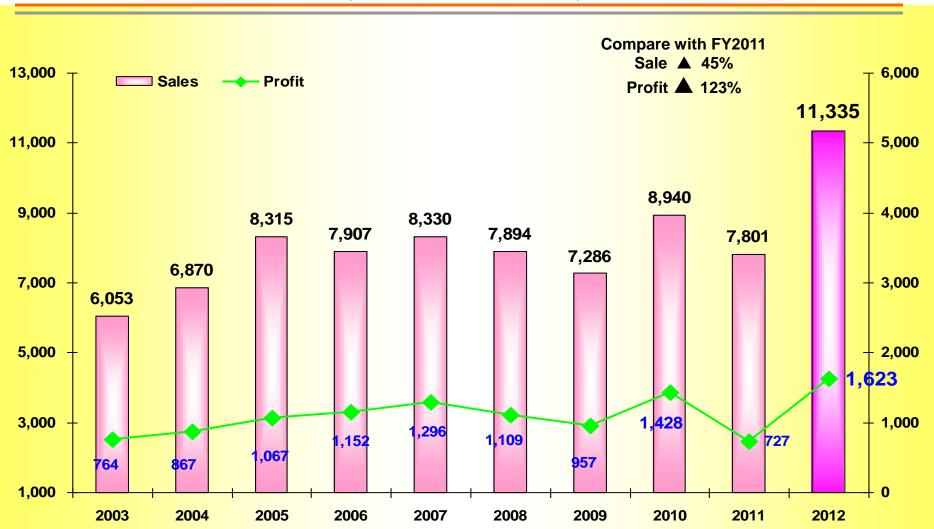




2W Productions 2013 (January – March)

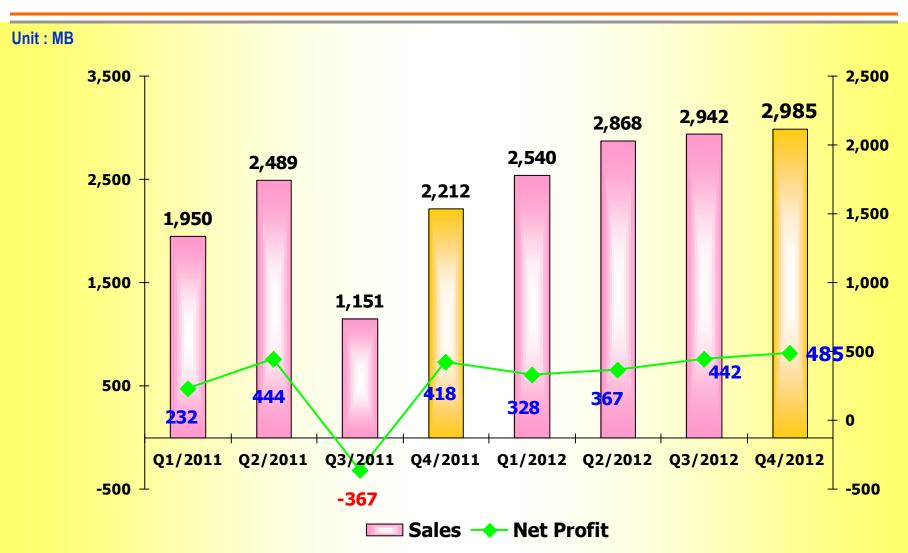


THS Business Result (FY2003 – FY2009) (Sales & Net Profit)





Analysis by Quarterly





Operating Income

Unit: Thousand baht

	Fiscal year 2012 (Apr 2012-Mar 2013)		Fiscal year 2011 (Apr 2011-Mar 2012)		Change
	amount	ratio	amount	Ratio	
Auto bulb plant	678,994	5.99%	584,300	7.49%	16.21%
Automotive lamp plant	10,264,006	90.55%	6,844,431	87.74%	49.96%
Die & mold plant & R&D	391,990	3.46%.	372,257	4.77%	5.30%
Total	11,334,990	100%	7,800,988	100.0%	45.30%



Capital expenditures

Unit: Million baht

	Fiscal year 2012 (Apr 2012 - Mar 2013)	Fiscal year 2011 (Apr 2011 - Mar 2012)	Change	
	amount	amount		
Land	23.35	292.08	(92.01%)	
Buildings	258.89	410.86	(36.99%)	
Machines & Equipments	1,479.09	902.27	63.93%	
Molds & Tools	311.05	330.30	(5.83%)	
Others	13.96	15.40	(9.35%)	
Total	2,086.34	1,950.92	6.94%	



Employment

Unit: Person

	Fiscal year 2012 (Apr 2012-Mar 2013)	Fiscal year 2011 (Apr 2011 - Mar 2012)	Change
Local employee (male)	1,884	1,663	221
Local employee (female)	1,571	1,438	133
Japanese staff	31	30	1
Total	3,486	3,131	355



Agenda

- 1. Business Report 2012
- 2. The Fiscal Year 2012 Financial Statement
- 3. New Product (Jan Mar 2013)

Fiscal year 2012 Financial Statement – Balance Sheet



The equity method

March March 31, 2013 31, 2012

Unit : MB			Change (%)
Current Assets	4,738.34	4,348.81	8.96
Total Assets	11,744.18	10,024.53	17.15
Current Liabilities	1,750.46	1,416.29	23.59
Total Liabilities	1,882.22	1,527.96	23.18
Shareholders' Equity	9,861.96	8,496.56	16.07
Total Liabilities and Shareholders' Equity	11,744.18	10,024.53	17.15

Fiscal year 2012 Financial Statement – Statement of Income



The equity method

Fiscal Year

Fiscal Year

2012

2011

Unit : MB			Change (%)
Sales	11,334.99	7,800.99	45.30
Cost of Sale	8,796.59	6,477.66	35.80
Other Income	246.72	489.35	(49.58)
Selling and Administrative expenses	838.06	978.34	(14.34)
Share of net profit from investments in associates	133.94	139.72	(4.14)
Profit before income tax	2,081.00	974.07	113.64
Net profit for the year	1,622.91	726.59	123.36

S	ANLEY	
March		

The equity method

Cash Flow

March 31, 2013

31, 2012

Unit: MB

Net Cash received from Operating Activities	2,238.57	787.23
Net Cash used in Investing Activities	(2,009.85)	(1,714.94)
Net Cash used in Financing Activities	(229.87)	(498.04)
Net increase cash and Cash equivalents	(1.15)	(1,425.75)
Cash / Cash equivalents at beginning of the year	1,707.85	3,133.89
Effects of Exchange rate changes	0.13	(0.29)
Cash / Cash equivalents at end of the year	1,706.83	1,707.85



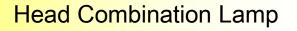
Agenda

- 1. Business Report 2012
- 2. The Fiscal Year 2012 Financial Statement
- 3. New Product (Jan Mar 2013)



HONDA NEW ACCORD







Rear Combination Lamp




NISSAN PULSAR



Rear Combination Lamp



TOYOTA NEW VIOS





YAMAHA New FINO



Disclaimer



This slides contain statements that constitute forward-looking statements, plans for the Future, management targets, etc. relating to the Company and its subsidiaries. These forward-looking statements are base on current assumptions of future events and trends, which may be incorrect and are subject to risks and uncertainties.

Actual result may differ materially from those in such forward-looking statements as a result of various factors.

Unless otherwise noted, the financial data contained in these materials are presented under Thai Accounting Standards (TAS). The company disclaims any obligation to update or to announce any revision to forward-looking statements to reflect future events or developments.

Information concerning financial institutions other than the company and its subsidiaries are base on publicly available information.

These materials do not constitute an invitation or solicitation of an offer to subscribe for or purchase any securities and neither this document nor anything contained herein shall form the basis for any contract or commitment whatsoever.



For further questions, please contact:

Ms.Rattanaporn Boonwong: Investor Relations

Tel: 662-581-5462-3 (10 lines) ext. 1164

Mobile phone: 085-487-3425

Fax: 662-581-5397

E-mail: rattanaporn@stanley.co.th



Questions and Answers

THAI STANLEY ELECTRIC PUBLIC COMPANY LIMITED

The completely integrated manufacturer of world class automotive lighting