

# WELCOME

### Q1/2022 Operation Result Information

**Apichart Lee-issaranukul** 

August 5, 2022

#### THAI STANLEY ELECTRIC PUBLIC COMPANY LIMITED

The completely integrated manufacturer of world class automotive lighting

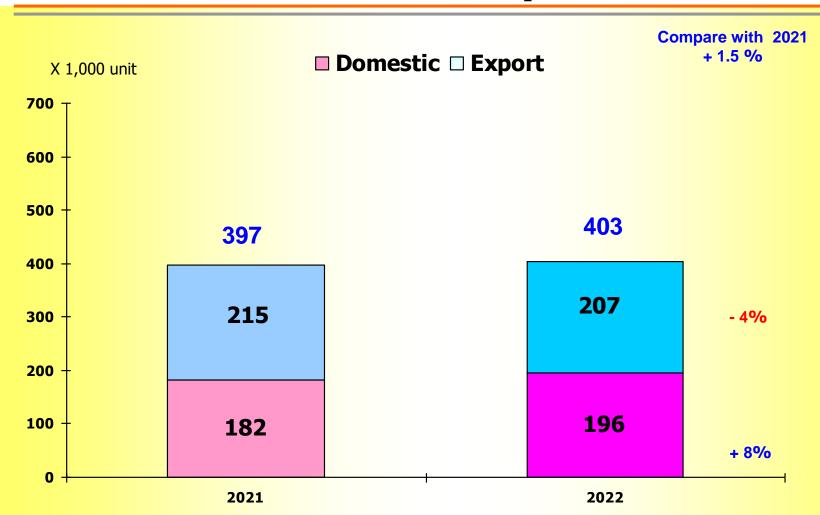


### **Agenda**

- 1. Market Trend 2022 (April June)
- 2. The 1st Quarterly 2022 Financial Statement

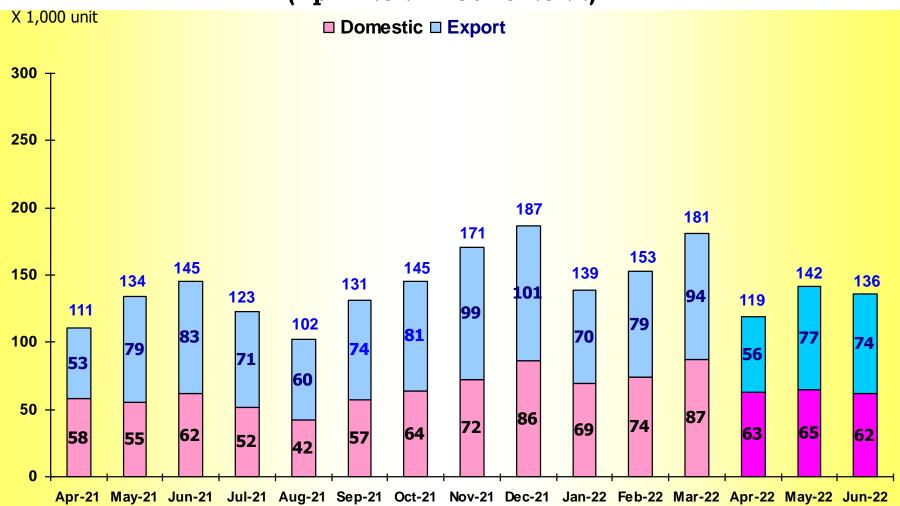


## 4W (Motorcar) Market Sale 2022 (April – June) Domestic & Export



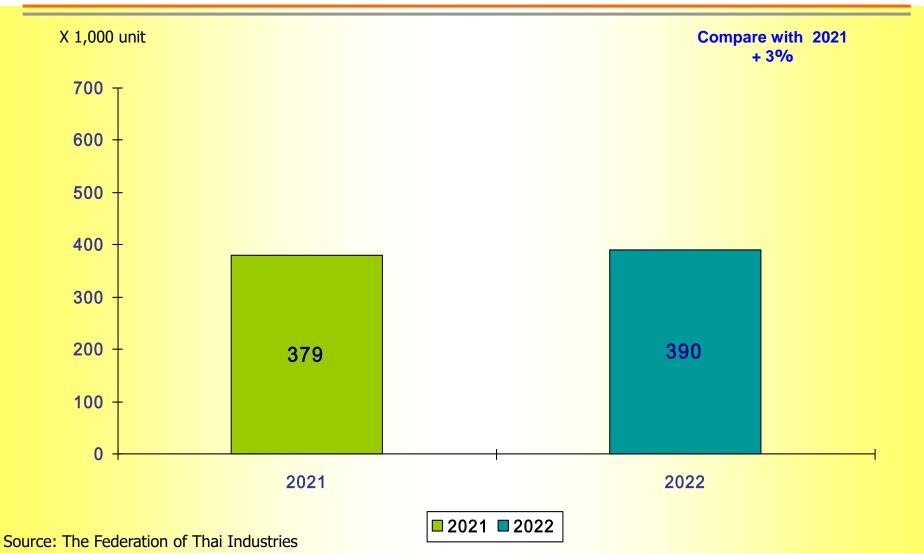


## 4W (Motorcar) Market Sale (Domestic & Export) (April 2021 – June 2022)



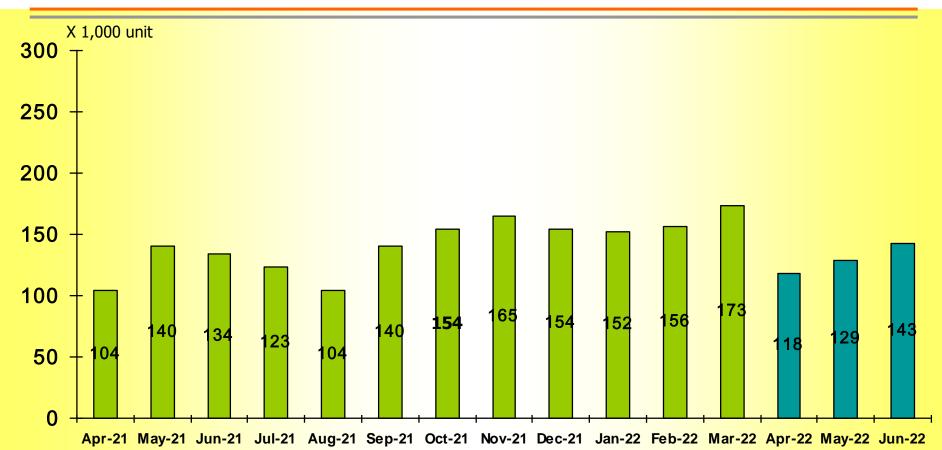


### 4W (Motorcar) Production (April – June 2022)



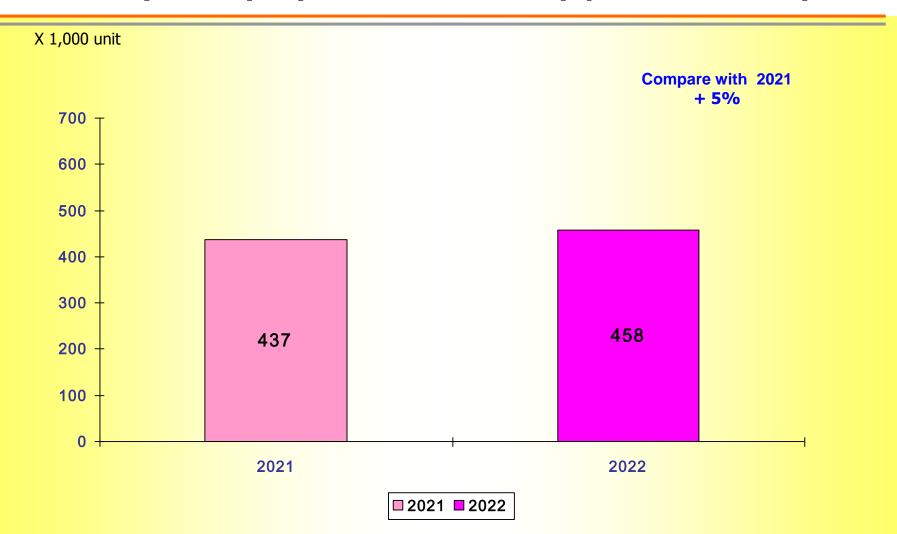


# 4W (Motorcar) Production (By Month) (April 2021 – June 2022)



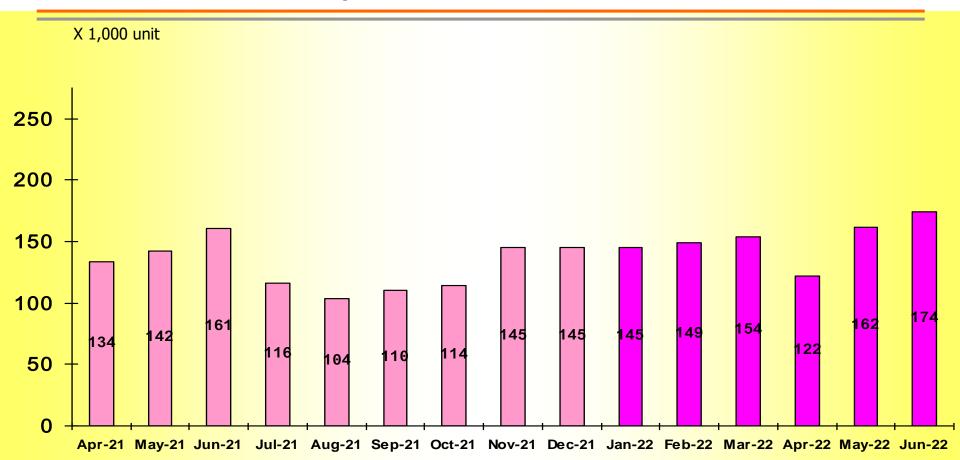


#### 2W (Motorcycle) Sales - Domestic (April – June 2022)



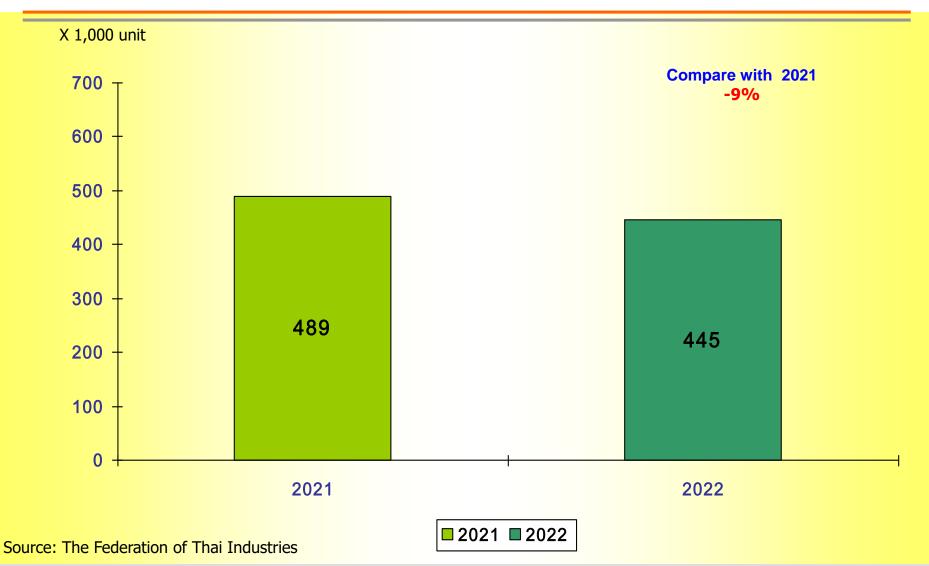


### 2W (Motorcycle) Sale (By Month) April 2021 – June 2022



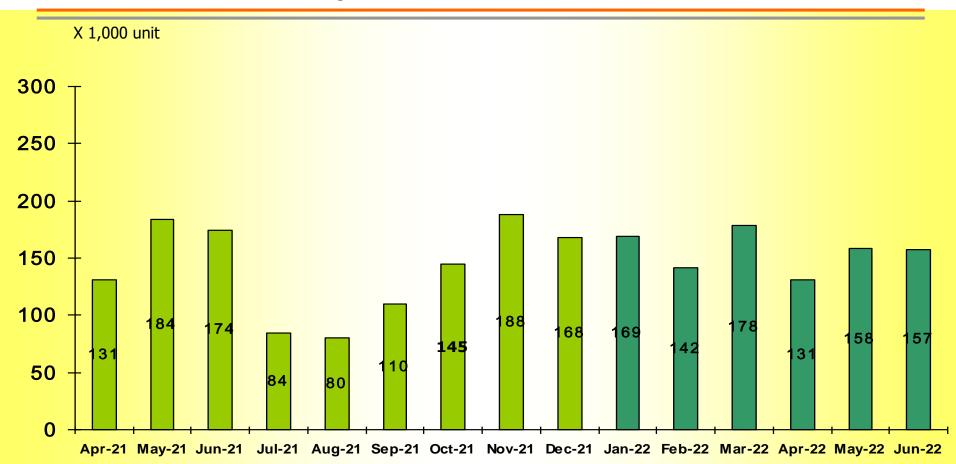


#### 2W (Motorcycle) Production (April – June 2022)





# **2W (Motorcycle) Production (By Month) April 2021 – June 2022**





### **Agenda**

- 1. Market Trend 2022 (April June)
- 2. The 1<sup>st</sup> Quarterly 2022 Financial Statement

20,471.85

23,268.36

20,026.78

23,056.66

+2.22

+0.92

#### THAI STANLEY ELECTRIC PUBLIC COMPANY LIMITED

Total Liabilities and Equity

Total Equity

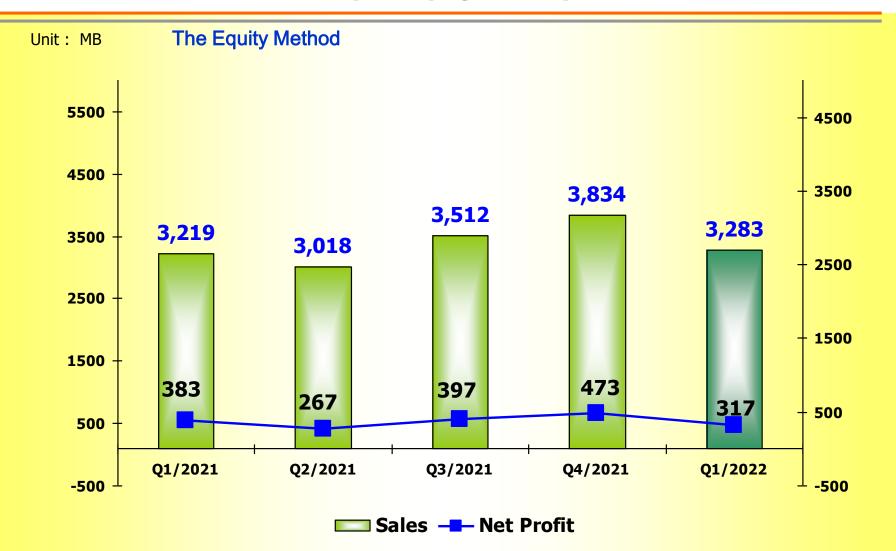


#### **Statement of Income**

The Equity Method	30 June 2022 MB)	30 June 2021 MB)	Change %)
Revenues from Sales and Services	3,283.08	3,218.77	+2.00
Cost of sales and services	2,734.18	2,597.34	+5.27
Gross Profit	548.89	621.43	-11.67
Other Income	41.10	28.24	+45.54
Selling and Administrative expenses	270.19	242.01	+11.65
Share of profit from investments in associates	76.74	71.68	+7.06
Profit before income tax	396.55	479.34	-17.28
Net profit for the period	317.40	383.48	-17.23



### **Analysis by Quarterly**





#### **Statement of Cash Flows**

The Equity Method	30 June 2022 MB)	30 June 2021 <b>M</b> B)
Net Cash received from Operating Activities	849.26	791.41
Net Cash used in Investing Activities	1(,072.47)	1(,126.91)
Net increasedecrease)n cash and Cash equivalents	2(23.21)	3(35.50)
Cash and Cash equivalents at beginning of the period	2,655.94	2,663.33
Effects of Exchange rate changes	1.98	4.39
Cash / Cash equivalents at end of the period	2,434.71	2,332.23

#### **Contact Investor Relations**



**Download: The presentation files at** 

www.thaistanley.com/Investor Relations/Analyst Meeting Presentation

For further questions, please contact:

**Ms.Rattanaporn Boonwong: Investor Relations** 

Tel: 662-581-5462-3 (10 lines), 662-977-9555 ext. 1164

Fax: 662-581-5397

E-mail: rattanaporn@stanley.co.th