

WELCOME

The 2021 Operation Result

Apichart Lee-issaranukul

May 20, 2022

THAI STANLEY ELECTRIC PUBLIC COMPANY LIMITED

The completely integrated manufacturer of world class automotive lighting



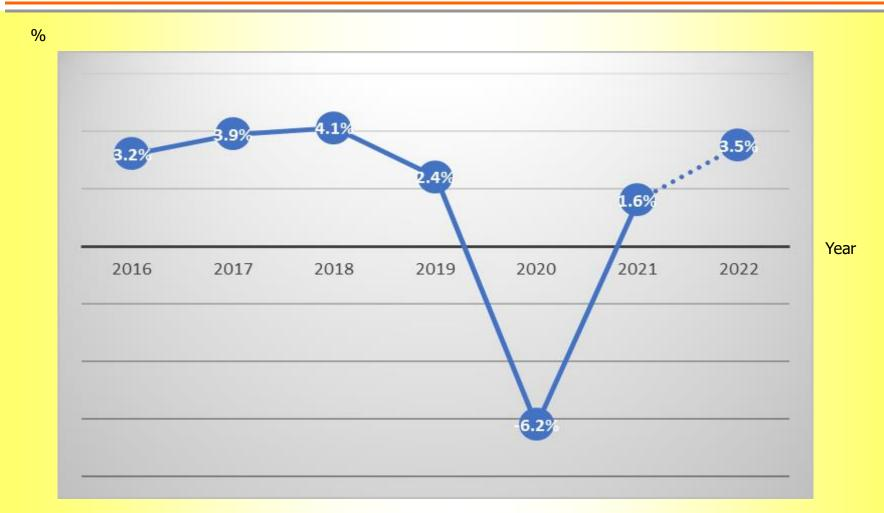


2. The Fiscal Year 2021 Financial Statement

3. New Product Q4/2021 (January – March 2022)



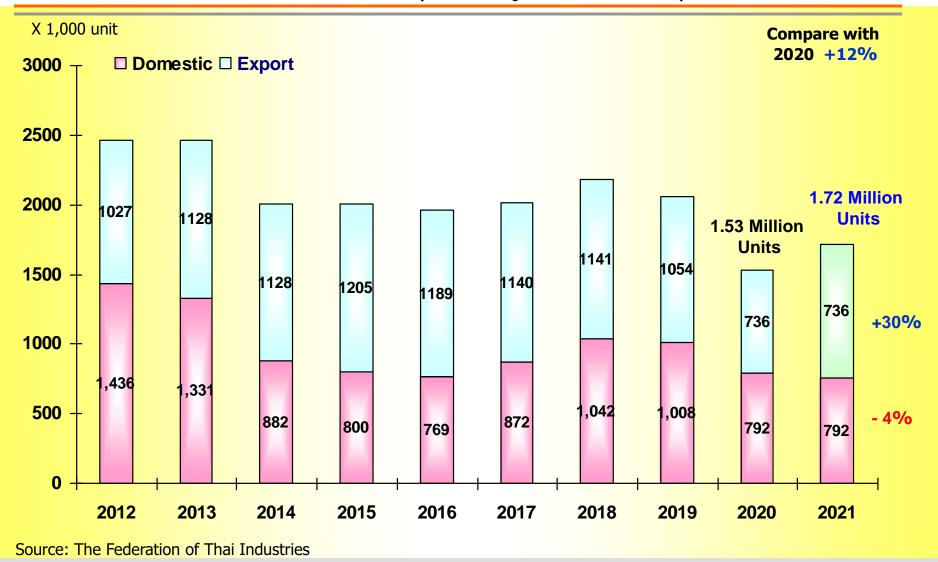
GDP Growth 2016 – 2022 (F)



Source: Ministry of Finance

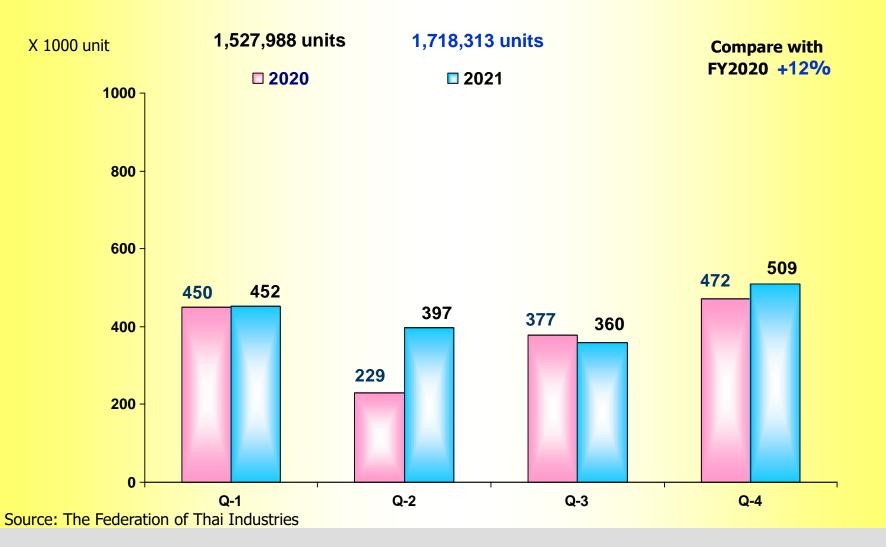


4W Market Sale (Domestic & Export) 2012 – 2021 (January – December)



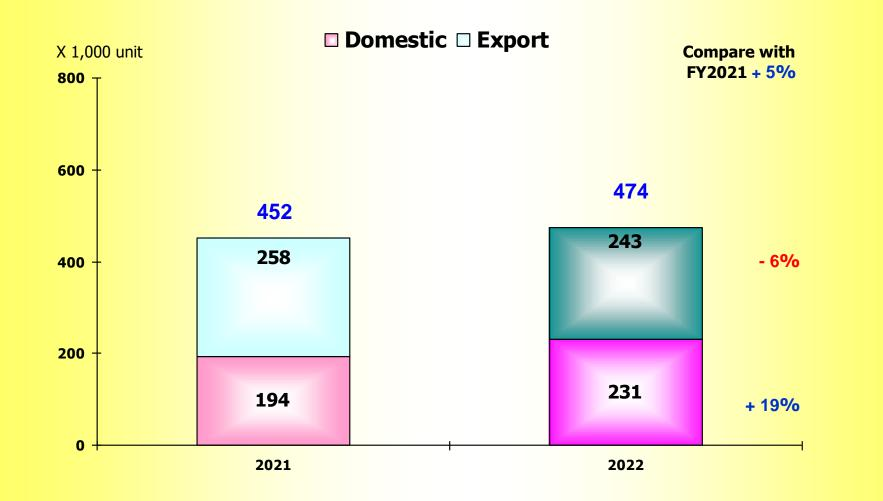


4W Market Sales (Domestic & Export) 2020 - 2021 by Quarterly (January – December)





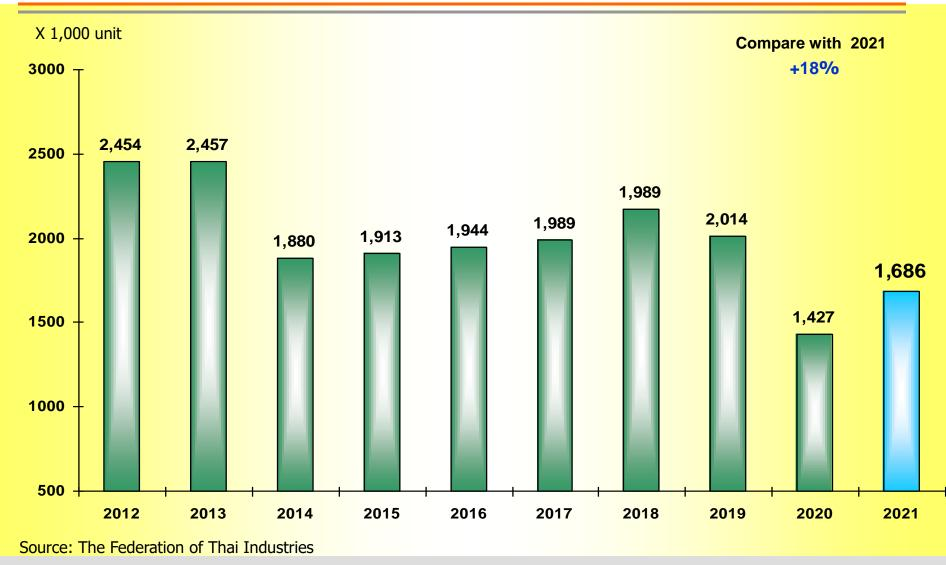
4W Market Sale (Domestic & Export) 2022 (January – March)



Source: The Federation of Thai Industries

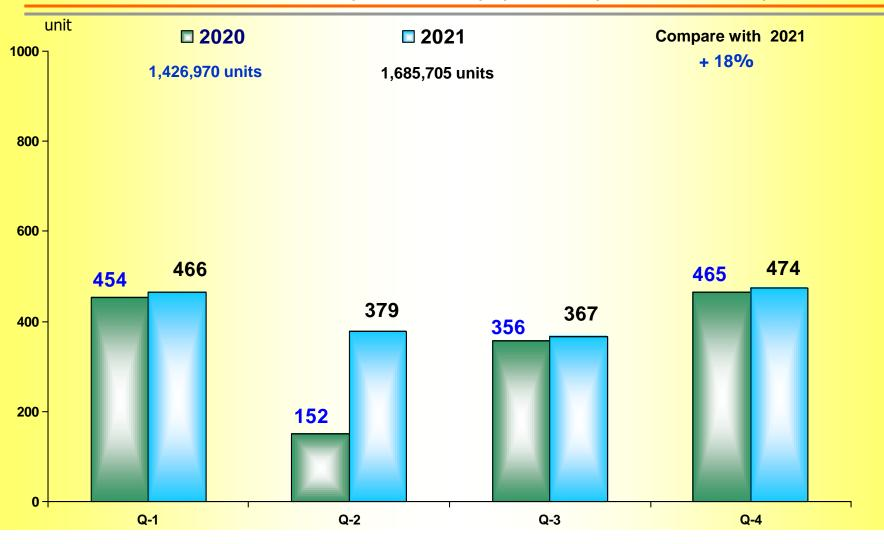


4W Productions 2012 – 2021 (January – December)





4W Production 2020 - 2021 by Quarterly (January – December)



Source: The Federation of Thai Industries



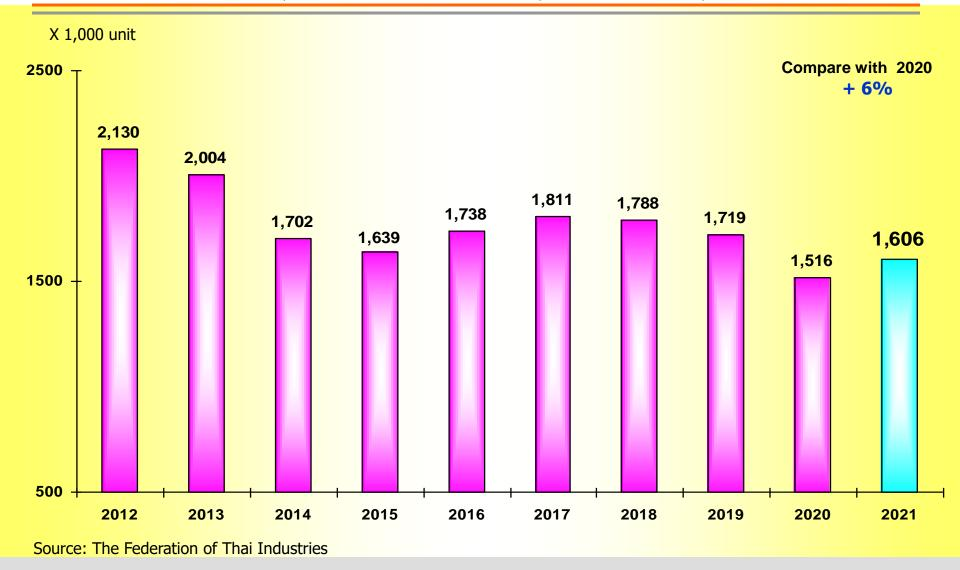
4W Productions 2022 (January – March)



Source: The Federation of Thai Industries

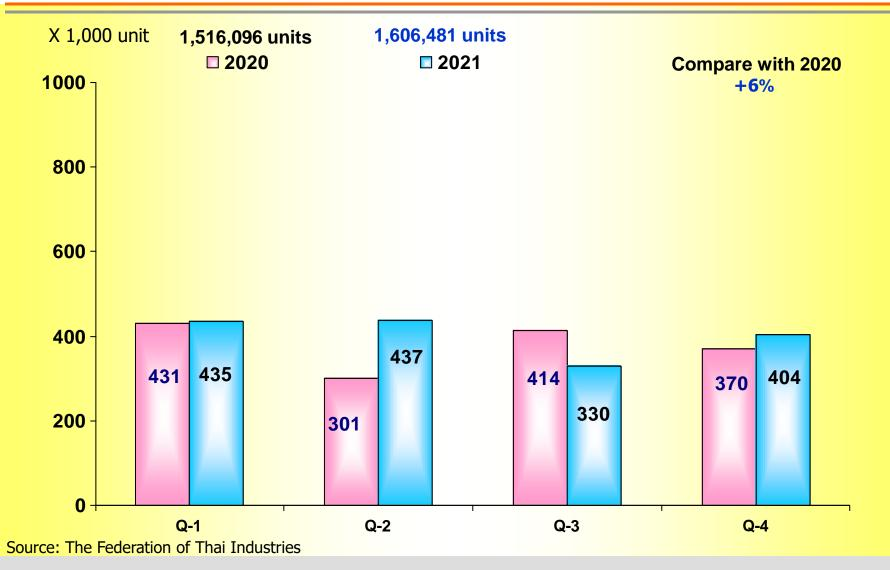


2W Market Sale (2012 – 2021 January - December)



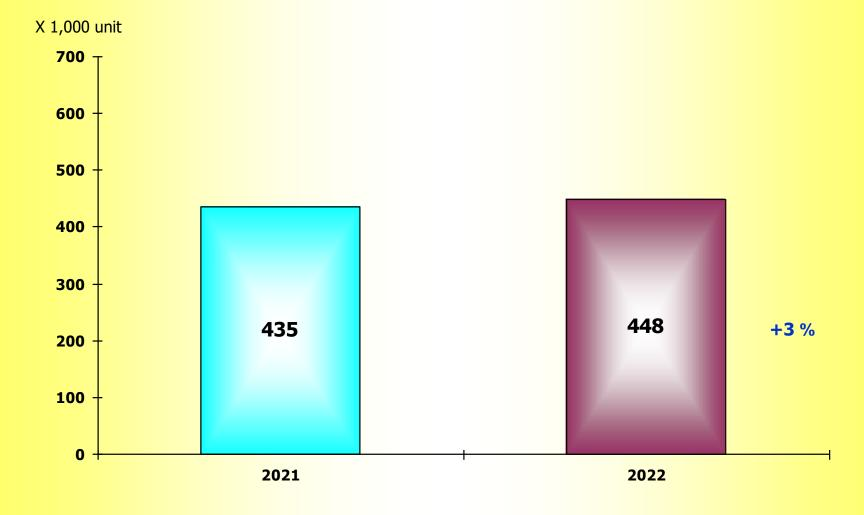


2W Market Sales 2020 - 2021 by Quarterly (January – December)





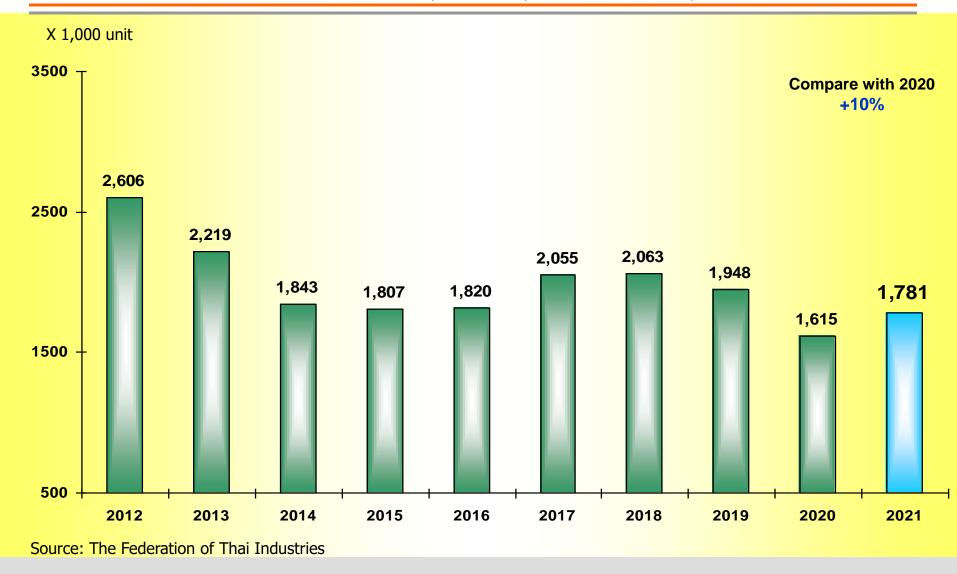
2W Market Sales 2022 - Domestic (January – March)



Source: The Federation of Thai Industries

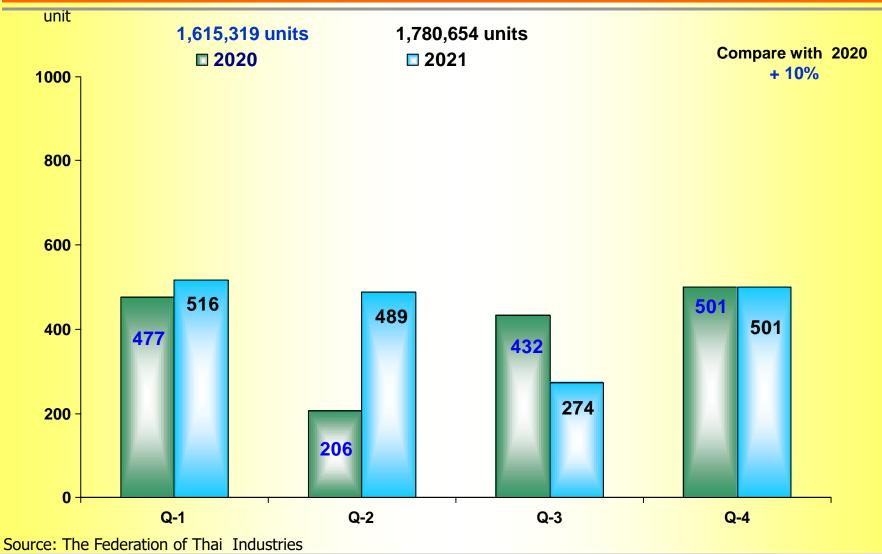


2W Productions 2012 – 2021 (January – December)



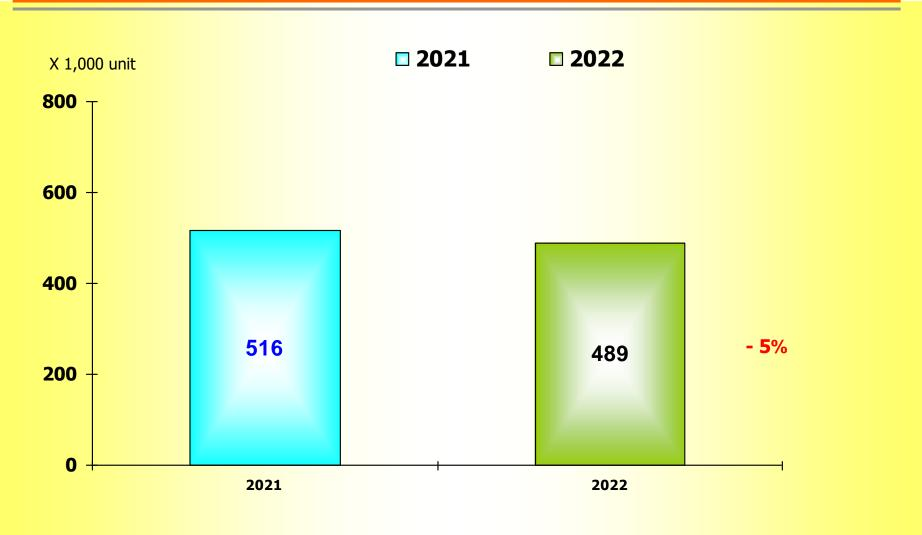


2W Production 2020 - 2021 by Quarterly (January – December)



2W Productions 2022 (January – March)

EY.



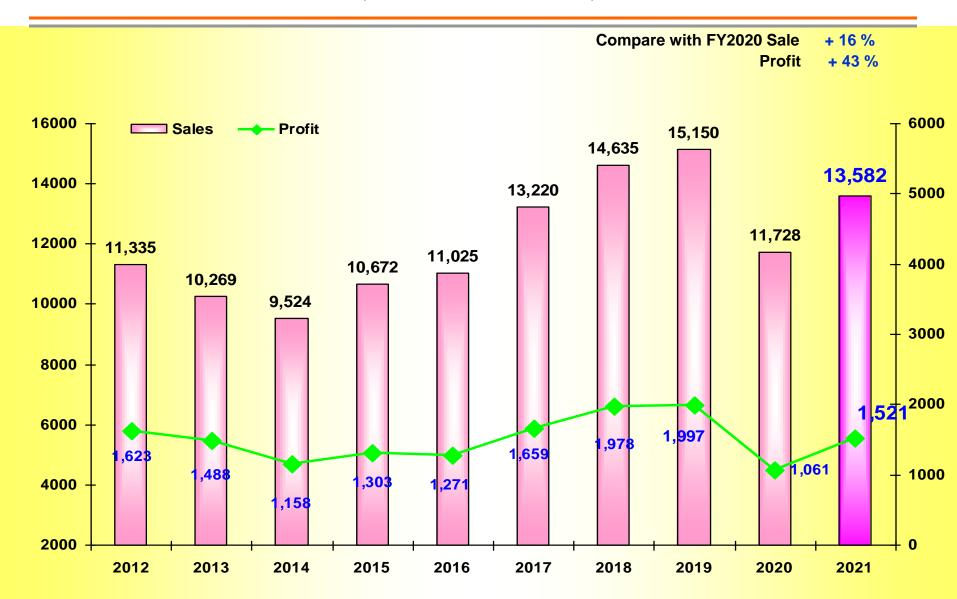
Source: The Federation of Thai Industries

Business Report



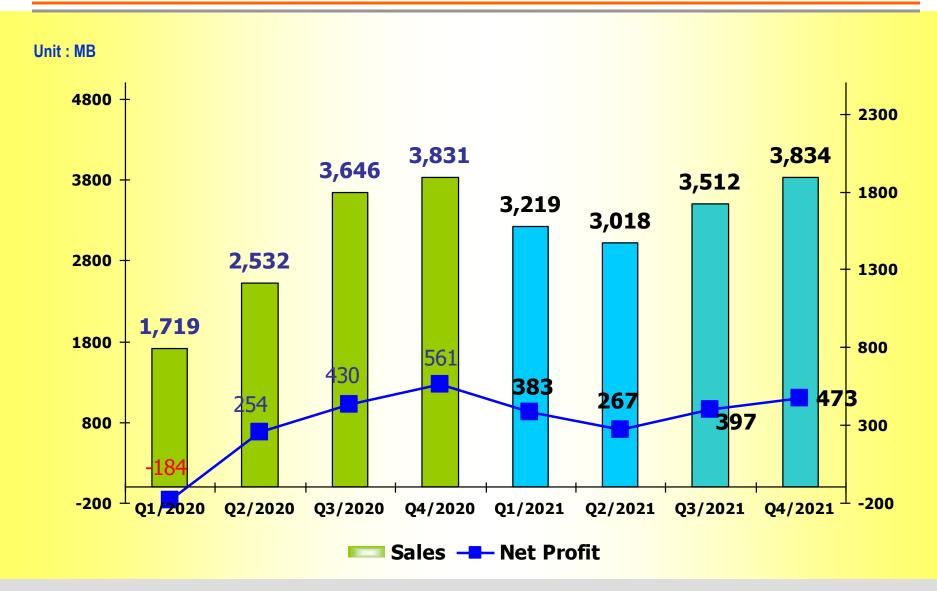
Business Report THS Business Result (FY2012 – FY2021)

(Sales & Net Profit)





Analysis by Quarterly





Operating Income

Unit: Million baht

	Fiscal year 2021 (Apr 2021-Mar 2022)		Fiscal year 2020 (Apr 2020 -Mar 2021)		Change (%)
	Amount	ratio	Amount	Ratio	
Auto bulb	425.22	3.13%	360.52	3.07%	+17.95%
Automotive lamp	<mark>13,</mark> 064.94	96.19%	10,7 <mark>64.46</mark>	91.79%	+21.37%
Die & mold & Design	92.17	0.68%	602.63	5.14%	-84.71%
Total	<mark>13,58</mark> 2.33	100%	11,727.61	100%	+15.81%



Capital expenditures

Unit: Million baht

	Fiscal year 2021 (Apr 2021 - Mar 2022)	Fiscal year 2020 (Apr 2020 - Mar 2021)	Change
	amount	amount	
Land	0.0	0.0	-
Buildings	18.00	230.32	-92.18%
Machines & Equipment	612.52	510.94	+19.88%
Molds & Tools	334.00	416.47	-19.80%
Others	5.50	2.36	+133.05%
Total	970.02	1,160.09	-16.38%



Employment

Unit: Person

	Fiscal year 2021 (Apr 2021 - Mar 2022)	Fiscal year 2020 (Apr 2020 - Mar 2021)	Change
Local employee (male)	1,623	1,675	-52
Local employee (female)	1,363	1,414	-51
Japanese staff	17	18	-1
Total	3,003	3,107	-104

2021 Awards



Award from Government

- 1. The Best Performance Company of Safety , Occupational Health and Workplace Environment as of year 2021 From Department of Labor Protection and Welfare for 18 consecutive years (November 2021)
- 2. An Outstanding Establishment for Labor Relations Welfare Award as of year 2021 From Ministry of Labor for 16 consecutive years (November 2021)
- 3. The Labor Standard continually maintain 11 consecutive years





2021 Awards



Award from Customer

1. TOYOTA DAIHATSU ENGINEERING & MANUFACTURING COMPANY LIMITED

- 2021 Outstanding Performance Supplier for Early Achievement of 2025 target in Environment (CO2 Reduction) Award (22 February 2022)
- 2021 Outstanding Performance Supplier in VA (22 February 2022)
- Runner up "Cost Improvement" (22 February 2022)

2. NISSAN MOTOR (THAILAND) COMPANY LIMITED

- Global Quality Award





Award from Stanley Japan

• Environment Award : 1. Outstanding Performance Award 2. Excellence Award





2. The Fiscal Year 2021 Financial Statement

3. New Product Q4/2021 (January – March 2022)

Statements of Financial Position



The Equity Method	31 March 2022 (MB)	31 March 2021 (MB)	Change (%)
Current Assets	9,539.14	8,000.16	+19.24
Total Assets	23,056.66	21,542.61	+7.03
Current Liabilities	2,065.24	1,967.44	+4.97
Total Liabilities	3,029.88	2,824.83	+7.26
Shareholders' Equity	20,026.78	18,717.78	+6.99
Total Liabilities and Shareholders' Equity	23,056.66	21,542.61	+7.03

Statements of Income



The Equity Method	31 March 2022 (MB)	31 March 2021 (MB)	Change (%)
Sales	13,582.33	11,727.61	+15.81
Cost of sales	11,092.50	9,951.85	+11.46
Gross Profit	2,489.82	1,775.76	+40.21
Selling and Administrative expense	es 1,024.34	883.30	+15.97
Other Income	143.11	162.01	-11.67
Share of profit from investments in associates	281.61	241.89	+16.42
Profit before income tax	1,890.20	1,296.36	+45.81
Net profit for the year	1,520.80	1,061.34	+43.29



The Equity Method

March 31, 2022 March 31, 2021

Unit : MB

Net Cash received from Operating Activities	2,573.10	2,872.90
Net Cash used in Investing Activities	(2,161.00)	(2,762.65)
Net Cash used in Financing Activities	(421.44)	(632.16)
Net decrease cash and Cash equivalents	(9.33)	(521.90)
Cash / Cash equivalents at beginning of the year	2,663.33	3,177.44
Effects of Exchange rate changes	1.95	7.79
Cash / Cash equivalents at end of the year	2,655.94	2,663.33





2. The Fiscal Year 2021 Financial Statement

3. New Product Q4/2021 (January – March 2022)

HONDA CLICK 160







Head Lamp and Tail Lamp

HONDA - HONDA DAX 125





Disclaimer



This slides contain statements that constitute forward-looking statements, plans for the Future, management targets, etc. relating to the Company and its subsidiaries. These forward-looking statements are base on current assumptions of future events and trends, which may be incorrect and are subject to risks and uncertainties.

Actual result may differ materially from those in such forward-looking statements as a result of various factors.

Unless otherwise noted, the financial data contained in these materials are presented under Thai Accounting Standards (TAS). The company disclaims any obligation to update or to announce any revision to forward-looking statements to reflect future events or developments.

Information concerning financial institutions other than the company and its subsidiaries are base on publicly available information.

These materials do not constitute an invitation or solicitation of an offer to subscribe for or purchase any securities and neither this document nor anything contained herein shall form the basis for any contract or commitment whatsoever.



Download : The presentation files at

www.thaistanley.com/Investor Relations/Analyst Meeting Presentation

For further questions, please contact :

Ms.Rattanaporn Boonwong : Investor Relations

Tel : 662-581-5462-3 (10 lines) ext. 1164 Fax: 662-581-4502

E-mail : rattanaporn@stanley.co.th