



Q1/2021 Operation Result Information

Apichart Lee-issaranukul

July 30 , 2021

THAI STANLEY ELECTRIC PUBLIC COMPANY LIMITED

The completely integrated manufacturer of world class automotive lighting



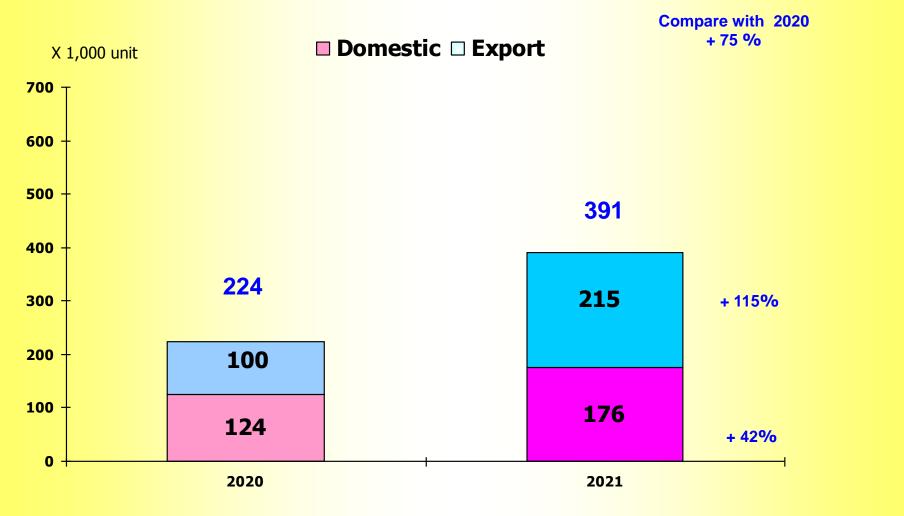
Agenda

1. Market Trend – 2021 (April – June)

2. The 1st Quarterly 2021 Financial Statement



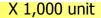
4W (Motorcar) Market Sale 2021 (April – June) Domestic & Export



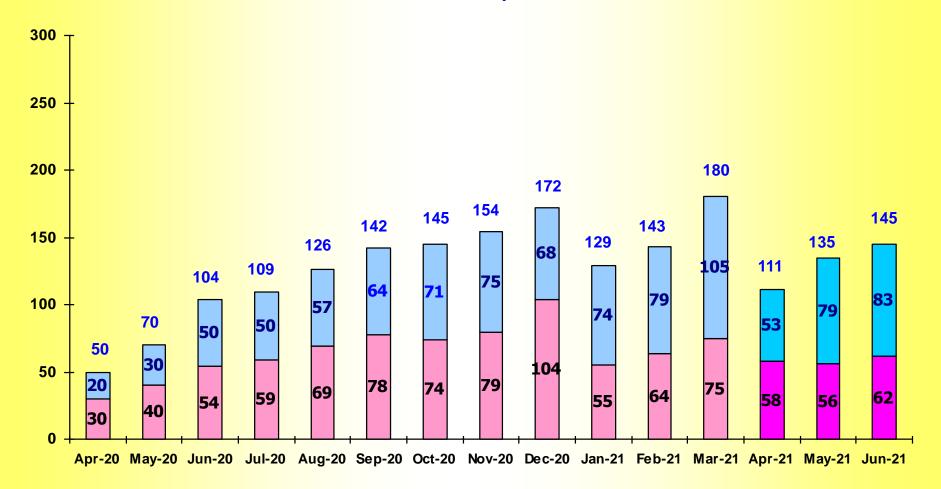
Source: The Federation of Thai Industries



4W (Motorcar) Market Sale (Domestic & Export) (April 2020 – June 2021)



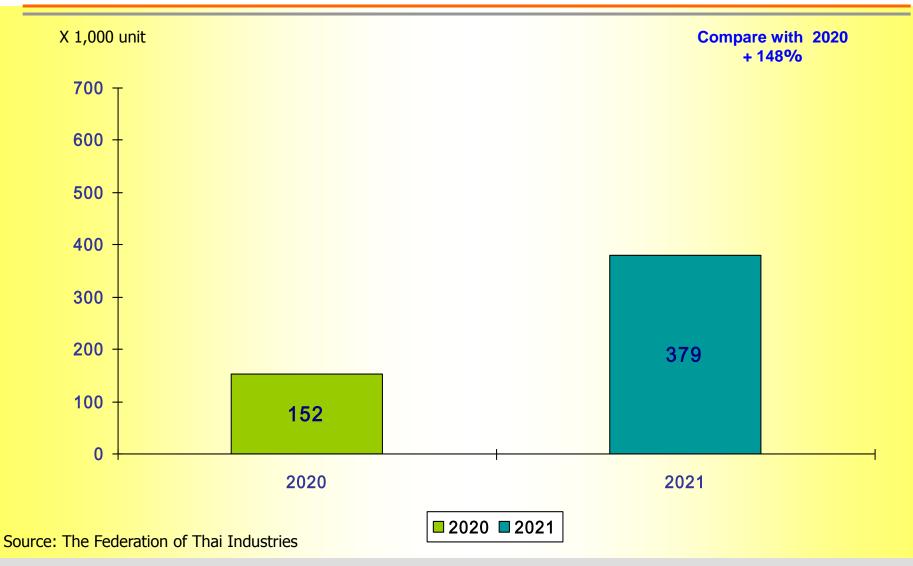
□ Domestic □ Export



Source: The Federation of Thai Industries

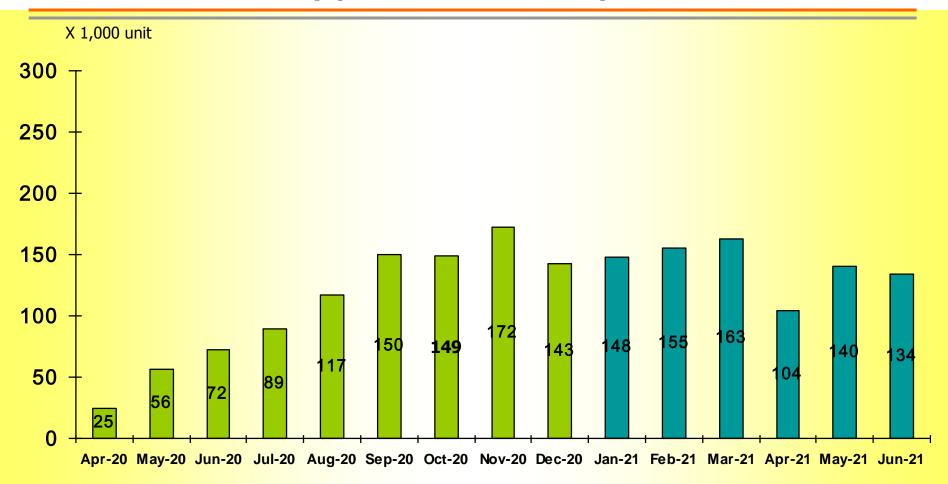


4W (Motorcar) Production (April – June 2021)





4W (Motorcar) Production (By Month) (April 2020 – June 2021)



Source: The Federation of Thai Industries



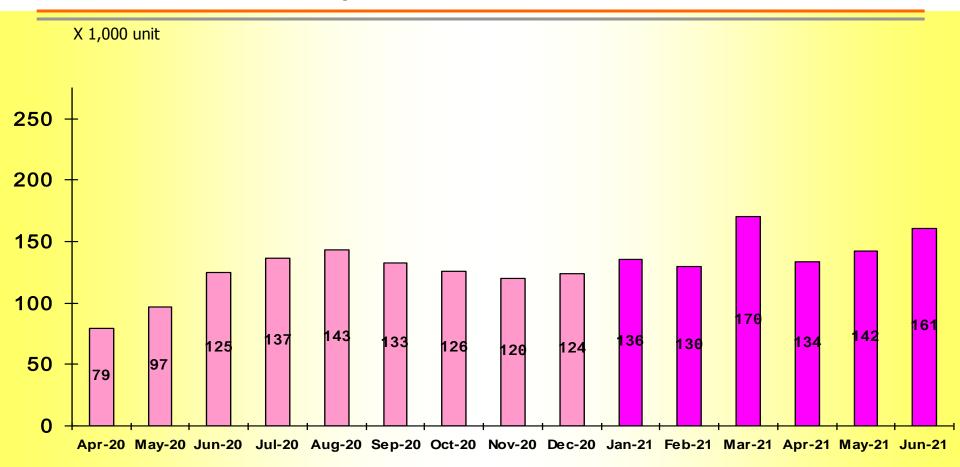
2W (Motorcycle) Sales - Domestic (April – June 2021)



Source: The Federation of Thai Industries



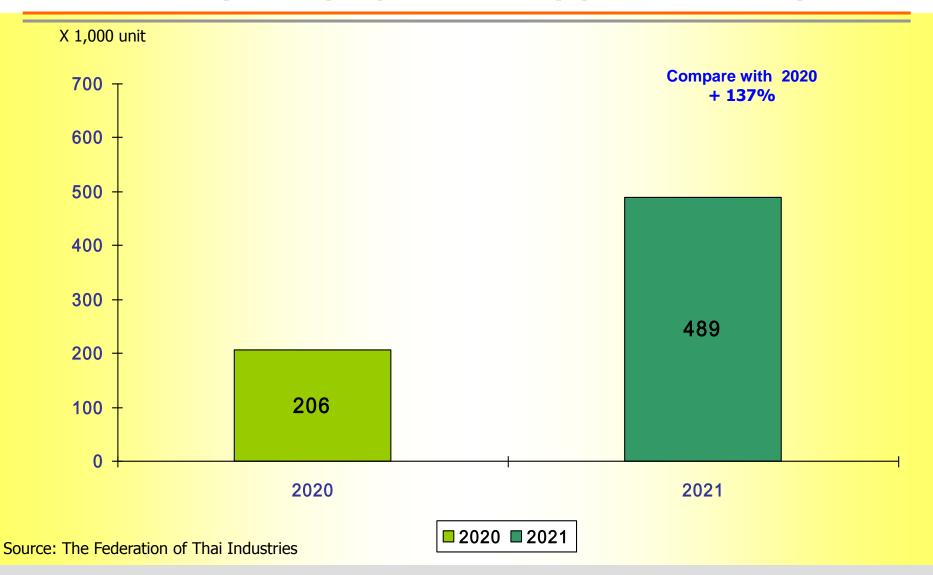
2W (Motorcycle) Sale (By Month) April 2020 – June 2021



Source: The Federation of Thai Industries

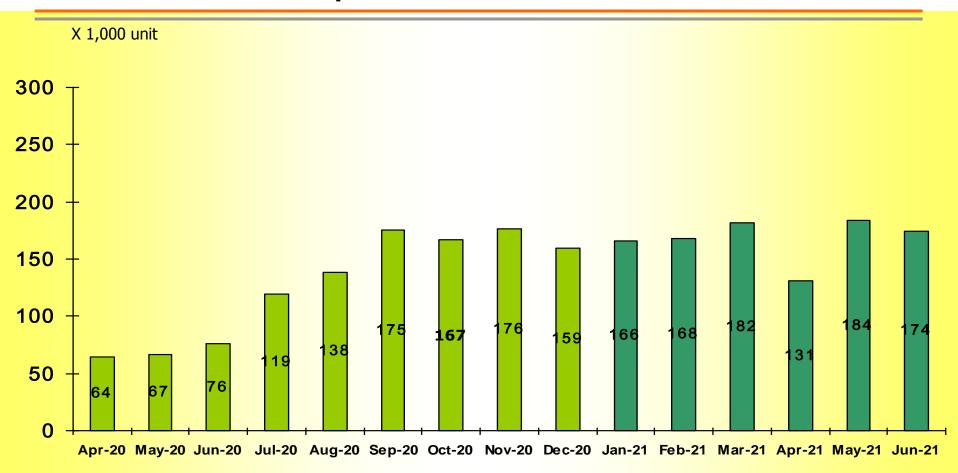


2W (Motorcycle) Production (April – June 2021)





2W (Motorcycle) Production (By Month) April 2020 – June 2021



Source: The Federation of Thai Industries



Agenda

1. Market Trend – 2021 (April – June)

2. The 1st Quarterly 2021 Financial Statement



Statement of Financial Position

The Equity Method	30 June 2021	31 Mar 2021	Change
	MB)	M(B)	%)
Current Assets	8,465.95	8,000.16	5.82
Non current assets	13,383.18	13,542.45	(1.18)
Total Assets	21,849.13	21,542.61	1.42
Current Liabilities	1,819.27	1,967.44	(7.53)
Non Current liabilities	862.89	857.39	0.64
Total Liabilities	2,682.16	2,824.83	(5.05)
Total Equity	19,166.97	18,717.78	2.40
Total Liabilities and Equity	21,849.13	21,542.61	1.42

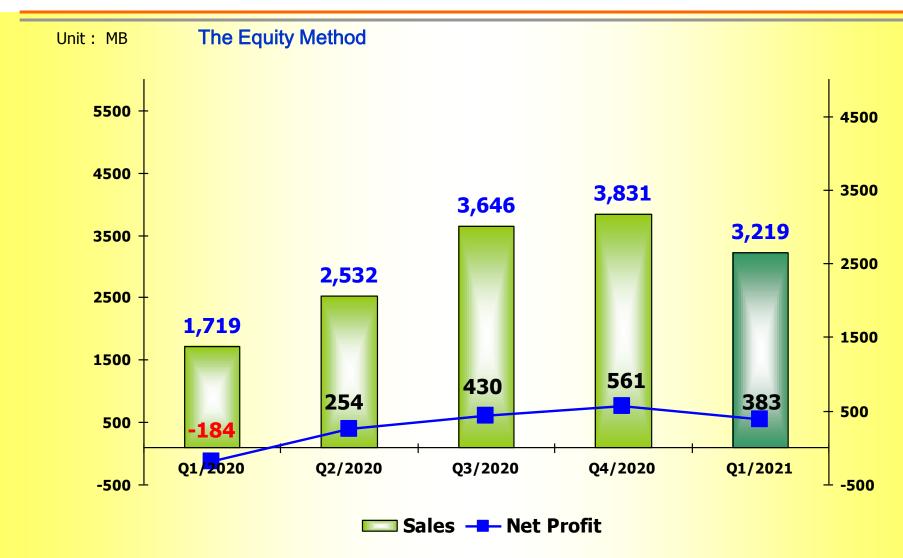


Statement of Income

The Equity Method	30 June 2021 MB)	30 June 2020 MB)	Change %)
Revenues from Sales and Services	3,218.77	1,718.64	87.29
Cost of sales and services	2,597.34	1,793.10	44.85
Gross Profit	621.43	7(4.46)	934.58
Other Income	28.24	21.57	30.92
Selling and Administrative expenses	242.01	161.05	50.27
Share of profit from investments in associates	71.68	20.15	255.73
Profit before income tax	479.34	1(93.79)	347.35
Net profit for the period	383.48	1(84.05)	308.36



Analysis by Quarterly





Statement of Cash Flows

The Equity Method	30 June 2021 MB)	30 June 2020 M(B)
Net Cash received from Operating Activities	791.41	737.58
Net Cash used in Investing Activities	1(,126.91)	5(27.47)
Net increased(ecrease)n cash and Cash equivalents	3(35.50)	210.11
Cash and Cash equivalents at beginning of the period	2,663.33	3,177.44
Effects of Exchange rate changes	4.39	1 (.19)
Cash / Cash equivalents at end of the period	2,332.23	3,386.36



Download : The presentation files at

www.thaistanley.com/Investor Relations/Analyst Meeting Presentation

For further questions, please contact :

Ms.Rattanaporn Boonwong : Investor Relations

Tel : 662-581-5462-3 (10 lines) , 662-977-9555 ext. 1164 Fax: 662-581-5397

E-mail : rattanaporn@stanley.co.th