

WELCOME

The 2020 Operation Result

Apichart Lee-issaranukul

May 14, 2021

THAI STANLEY ELECTRIC PUBLIC COMPANY LIMITED

The completely integrated manufacturer of world class automotive lighting

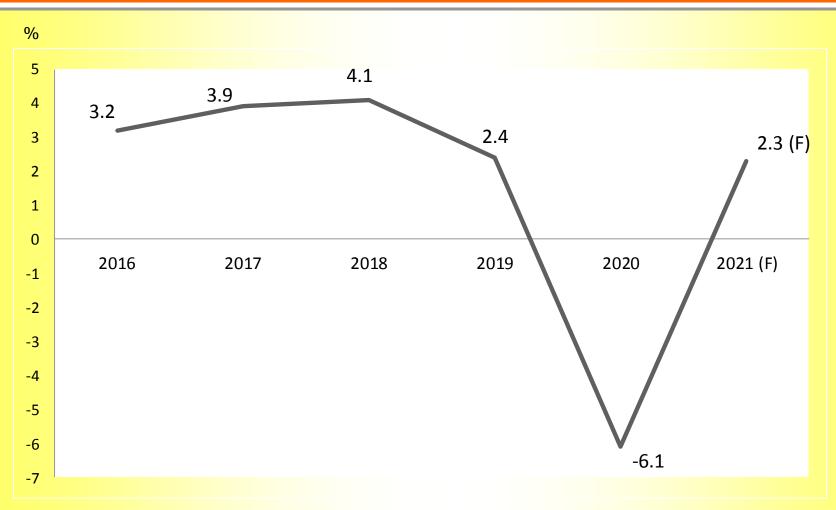


Agenda

- 1. Business Report 2020
- 2. The Fiscal Year 2020 Financial Statement
- 3. New Product Q4/2020 (January March 2021)



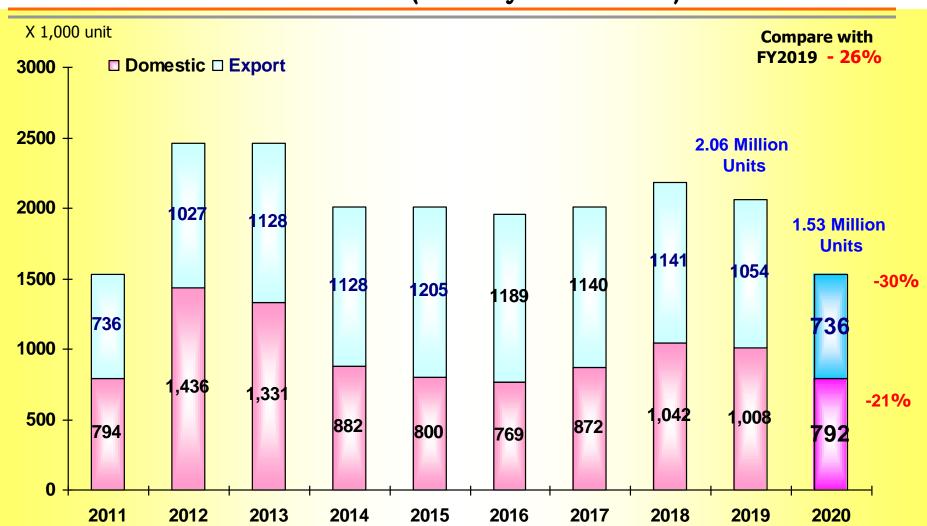
GDP Growth 2016 - 2021 (F)



Source: Ministry of Finance

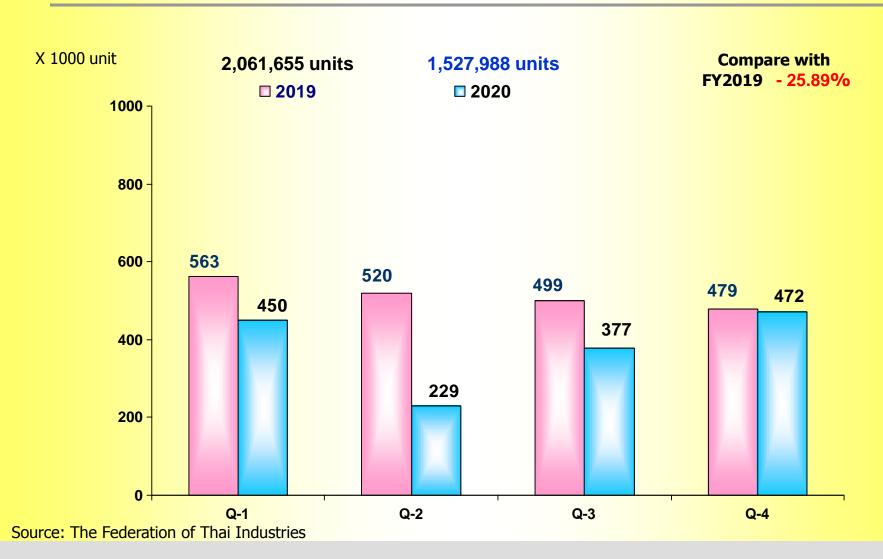


4W Market Sale (Domestic & Export) 2011 – 2020 (January – December)



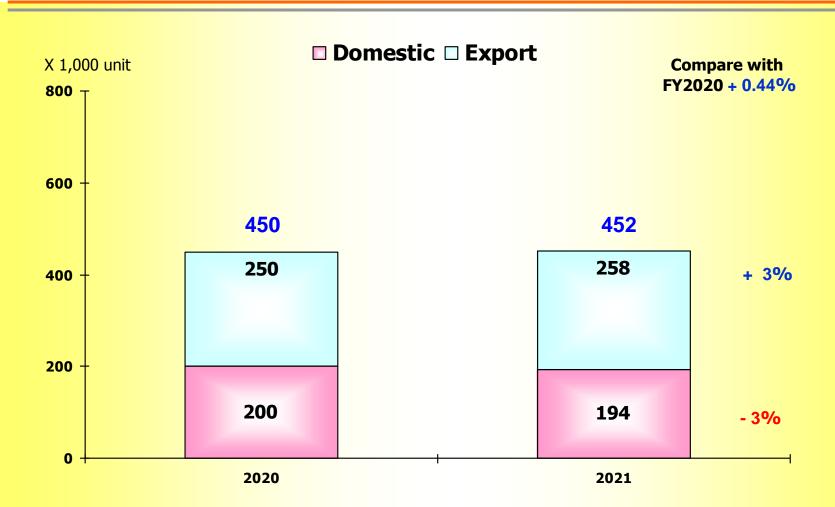


4W Market Sales (Domestic & Export) 2019 - 2020 by Quarterly (January – December)



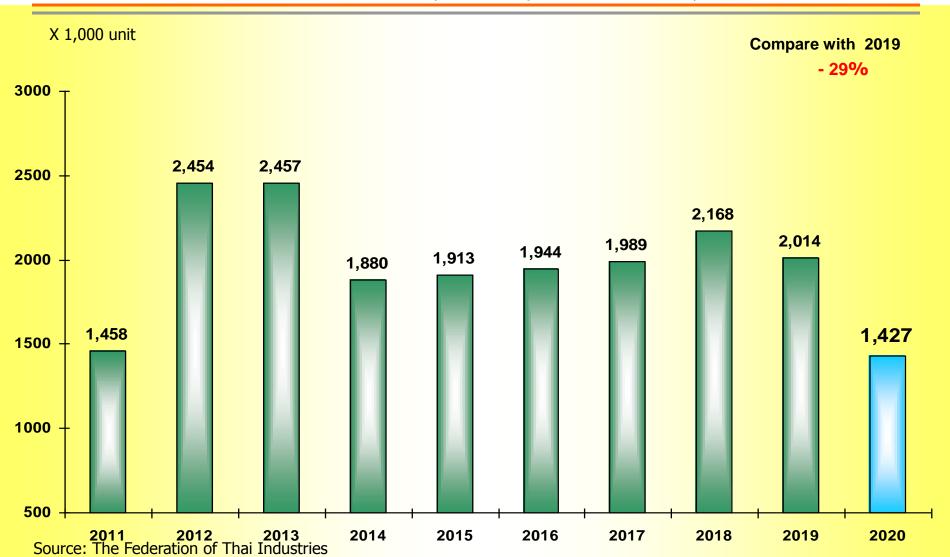


4W Market Sale (Domestic & Export) 2021 (January – March)



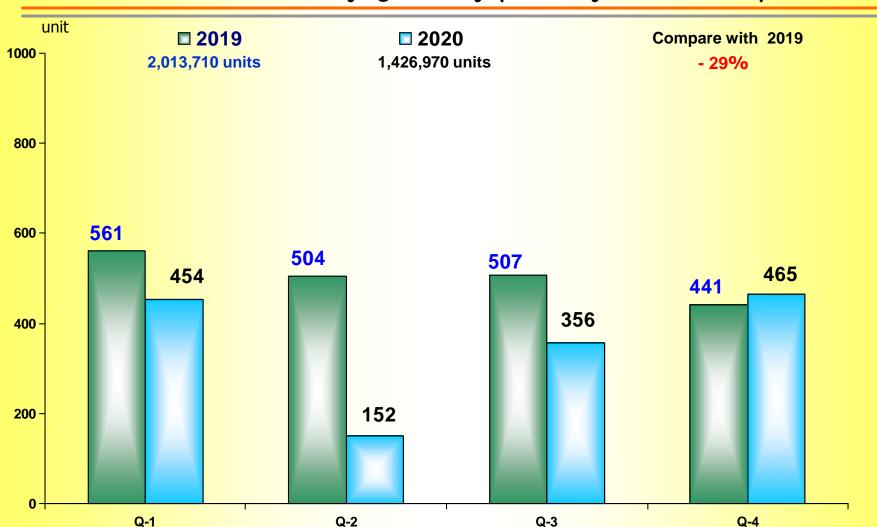


4W Productions 2011 - 2020 (January - December)



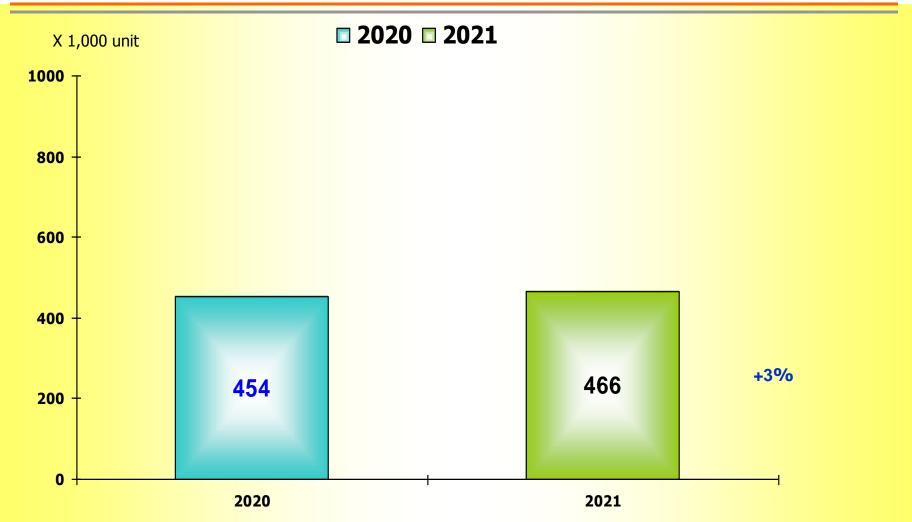


4W Production 2019 - 2020 by Quarterly (January – December)



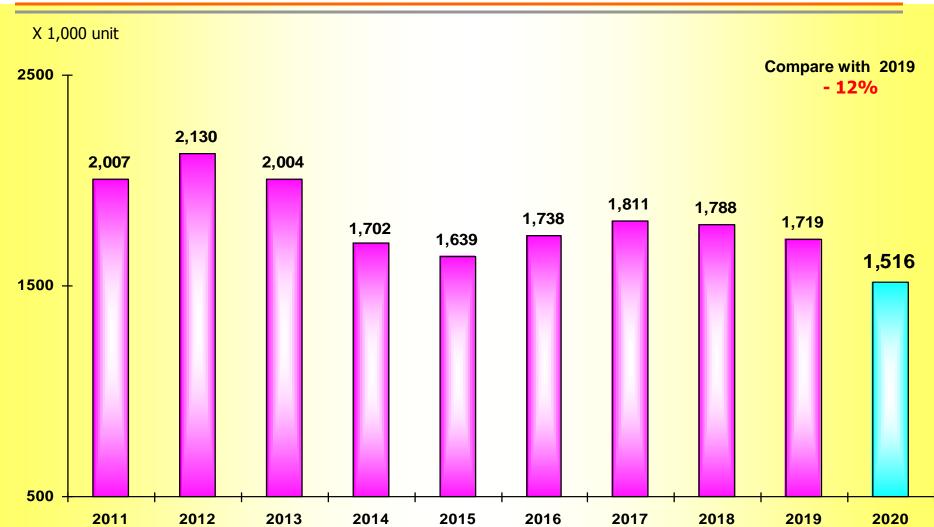


4W Productions 2021 (January – March)



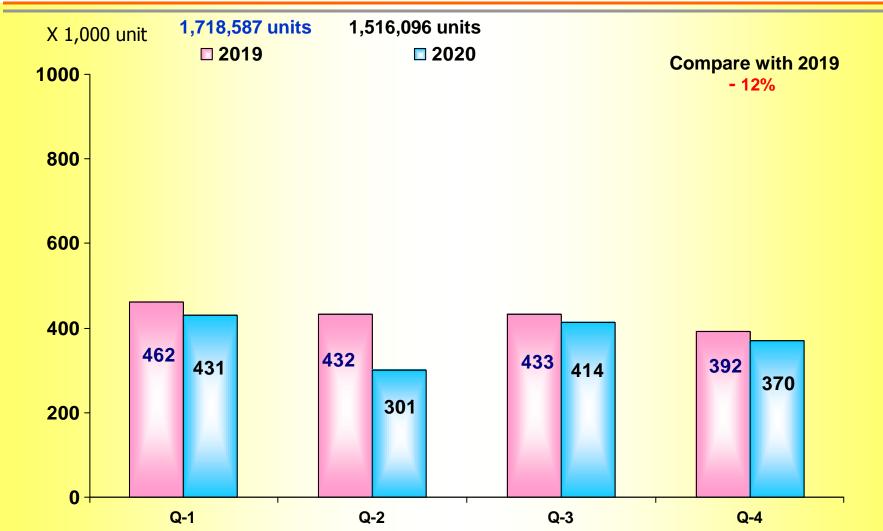


2W Market Sale (2011 – 2020 January - December)



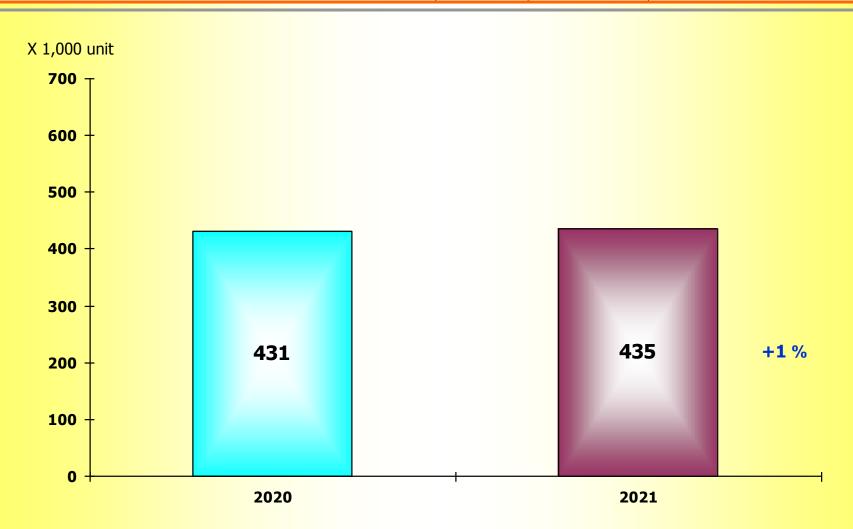


2W Market Sales 2019 - 2020 by Quarterly (January – December)



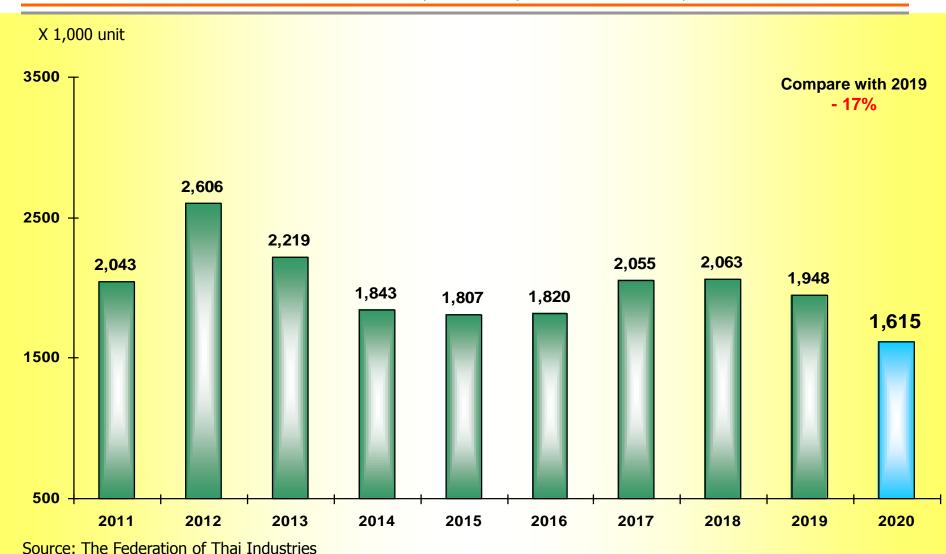


2W Market Sales 2021 - Domestic (January – March)



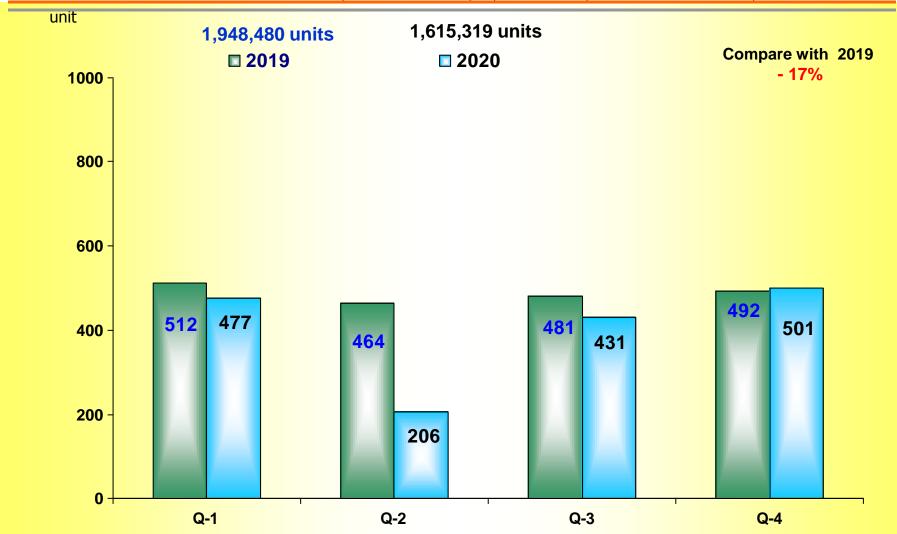


2W Productions 2011 – 2020 (January – December)



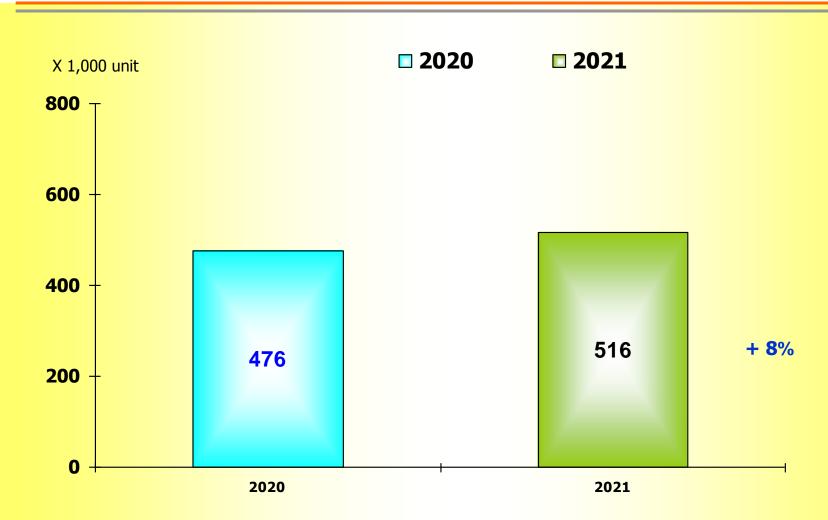


2W Production 2019 - 2020 by Quarterly (January – December)





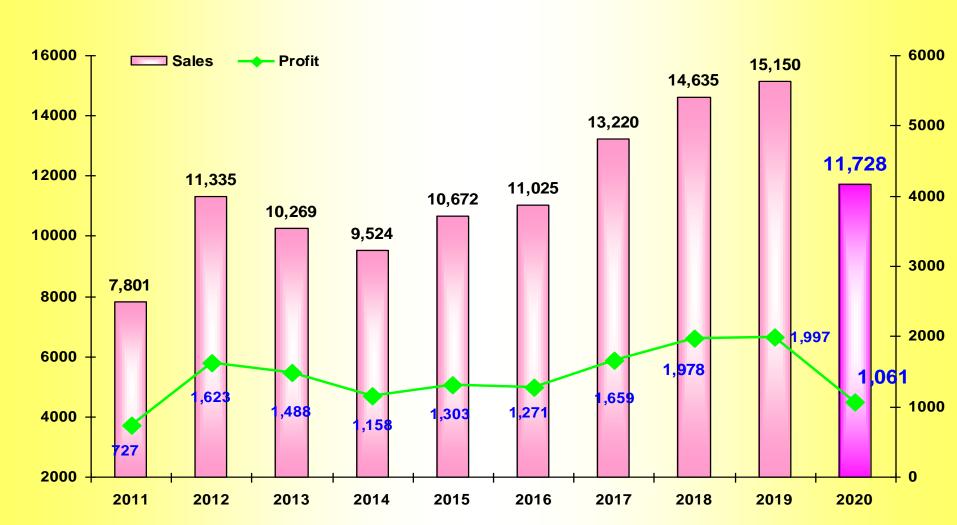
2W Productions 2021 (January – March)



THS Business Result (FY2011 – FY2020) (Sales & Net Profit)



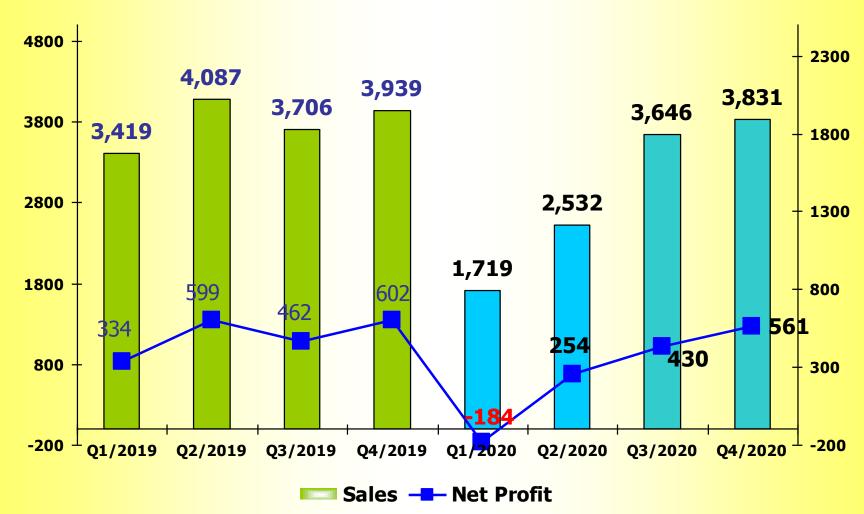
Compare with FY2019 Sale -22.59 % Profit - 46.87 %





Analysis by Quarterly







Operating Income

Unit: Million baht

	Fiscal year 2020 (Apr 2020-Mar 2021)		Fiscal year 2019 (Apr 2019 -Mar 2020)		Change (%)	
	Amount	ratio	Amount	Ratio		
Auto bulb	360.52	3.07%	450.01	2.97%	-19.89%	
Automotive lamp	10,764.46	91.79%	13,897.49	91.73%	-22.54%	
Die & mold & Design	602.63	5.14%	802.58	5.30%	-24.91%	
Total	11,727.61	100%	15,150.08	100%	-22.59%	



Capital expenditures

Unit: Million baht

	Fiscal year 2020 (Apr 2020 - Mar 2021)	Fiscal year 2019 (Apr 2019 - Mar 20209)	Change
	amount	amount	
Land	_	18.14	(100.00)
Buildings	230.32	1,355.23	(83.01)
Machines & Equipment	510.94	1,482.26	(65.53)
Molds & Tools	416.47	146.26	(184.75)
Others	2.36	12.27	(80.77)
Total	1,160.09	3,014.16	(61.51)



Employment

Unit: Person

	Fiscal year 2020 (Apr 2020 - Mar 2021)	Fiscal year 2019 (Apr 2019 - Mar 2020)	Change
Local employee (male)	1,671	1,668	+ 3
Local employee (female)	1,414	1,392	+ 22
Japanese staff	22	24	- 2
Total	3,107	3,084	+ 23

2020 Awards



Award from Government

- 1. The Best Performance Company of Safety, Occupational Health and Workplace Environment as of year 2020 From Department of Labor Protection and Welfare for 17 consecutive years (December 2020)
- 2. An Outstanding Establishment for Labor Relations Welfare Award as of year 2020 From Ministry of Labor for 15 consecutive years (September 2020)
- 3. The Labor Standard continually maintain 10 consecutive years (September 2020)







2020 Awards



Award from Customers

1. C Award From Honda Automobile (Thailand) Co.,Ltd.

2. ASEAN Regional Quality Award From Nissan Motor Co., Ltd. (November 2020)

3. Total Service Parts Performance Award From Toyota Parts Center Asia Pacific (TPCAP)

4. New Part Preparation Award From Toyota Parts Center Asia Pacific (TPCAP)

5. 2020 TCC Safety Activity Target and Achieving Audit (Level A) (5th)

From Toyota Co-operation Club TCC (January 2021)

ASEAN Regional Quality Award Finalist
- Body category
THALSTANLEY ELECTRIC PLOT
OMPANY LIMITED

NESSAN

Regional Quality Award Finalist
- Body category -



Agenda

1. Business Report 2020

2. The Fiscal Year 2020 Financial Statement

3. New Product Q4/2020 (January – March 2021)

Statements of Financial Position



The Equity Method	31 March 2021 (MB)	31 March 2020 (MB)	Change (%)
Current Assets	8,000.16	7,990.14	0.13
Total Assets	21,542.61	20,369.93	5.76
Current Liabilities	1,967.44	2,469.90	-20.34
Total Liabilities	2,824.83	3,048.11	-7.33
Shareholders' Equity	18,717.78	17,321.82	8.06
Total Liabilities and Shareholders' Equity	21,542.61	20,369.93	5.76

Statements of Income



The Equity Method

31 March 2021 31 March 2020 Change (MB) (MB) (%)

Sales	11,727.61	15,150.09	-22.59
Cost of sales	9,951.85	12,339.31	-19.35
Gross Profit	1,775.76	2,810.78	-36.82
Selling and Administrative expenses	883.30	947.58	-6.78
Other Income	162.01	263.73	-38.57
Share of profit from investments in associates	241.89	318.84	-24.13
Profit before income tax	1,296.36	2,445.76	-47.00
Net profit for the year	1,061.34	1,997.50	-46.87

Statements of Cash Flows



March 31, 2021 March 31, 2020

The Equity Method

Unit: MB

Offit . IVID		
Net Cash received from Operating Activities	2,872.90	3,075.06
Net Cash used in Investing Activities	(2,762.65)	(939.67)
Net Cash used in Financing Activities	(632.16)	(631.62)
Net decrease cash and Cash equivalents	(521.90)	1,504.07
Cash / Cash equivalents at beginning of the year	3,177.44	1,672.00
Effects of Exchange rate changes	7.79	1.37
Cash / Cash equivalents at end of the year	2,663.33	3,177.44



Agenda

- 1. Business Report 2020
- 2. The Fiscal Year 2020 Financial Statement
- 3. New Product Q4/2020 (January March 2021)

MITSUBISHI - OUTLANDER PHEV







Rear Combination Lamp



HONDA - All New Scoopy I





Tail Lamp





Head Lamp

HONDA - All New PCX160 (K1ZF)







Head Lamp

Disclaimer



This slides contain statements that constitute forward-looking statements, plans for the Future, management targets, etc. relating to the Company and its subsidiaries. These forward-looking statements are base on current assumptions of future events and trends, which may be incorrect and are subject to risks and uncertainties.

Actual result may differ materially from those in such forward-looking statements as a result of various factors.

Unless otherwise noted, the financial data contained in these materials are presented under Thai Accounting Standards (TAS). The company disclaims any obligation to update or to announce any revision to forward-looking statements to reflect future events or developments.

Information concerning financial institutions other than the company and its subsidiaries are base on publicly available information.

These materials do not constitute an invitation or solicitation of an offer to subscribe for or purchase any securities and neither this document nor anything contained herein shall form the basis for any contract or commitment whatsoever.

Contact Investor Relations



Download: The presentation files at

www.thaistanley.com/Investor Relations/Analyst Meeting Presentation

For further questions, please contact:

Ms.Rattanaporn Boonwong: Investor Relations

Tel: 662-581-5462-3 (10 lines) ext. 1164

Fax: 662-581-4502

E-mail: rattanaporn@stanley.co.th