

WELCOME

Q2/2019 Operation Result Meeting

Apichart Lee-issaranukul

November 13, 2019

THAI STANLEY ELECTRIC PUBLIC COMPANY LIMITED

The completely integrated manufacturer of world class automotive lighting

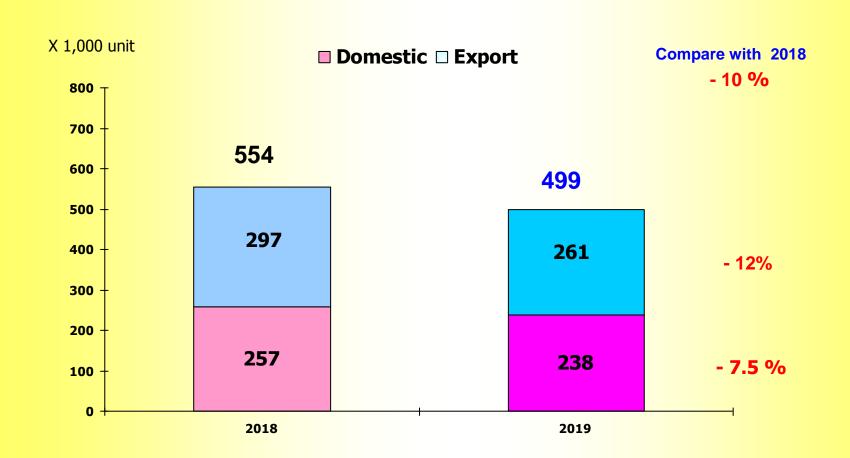


Agenda

- 1. Market Trend 2019 (July September)
- 2. The 2nd Quarterly 2019 Financial Statement
- 3. New Product

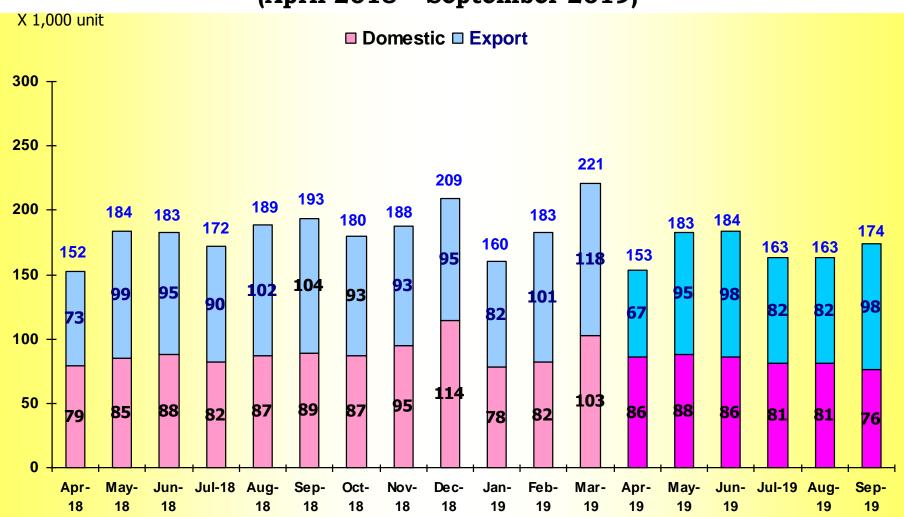


4W Market Sale 2019 (July – September) Domestic & Export



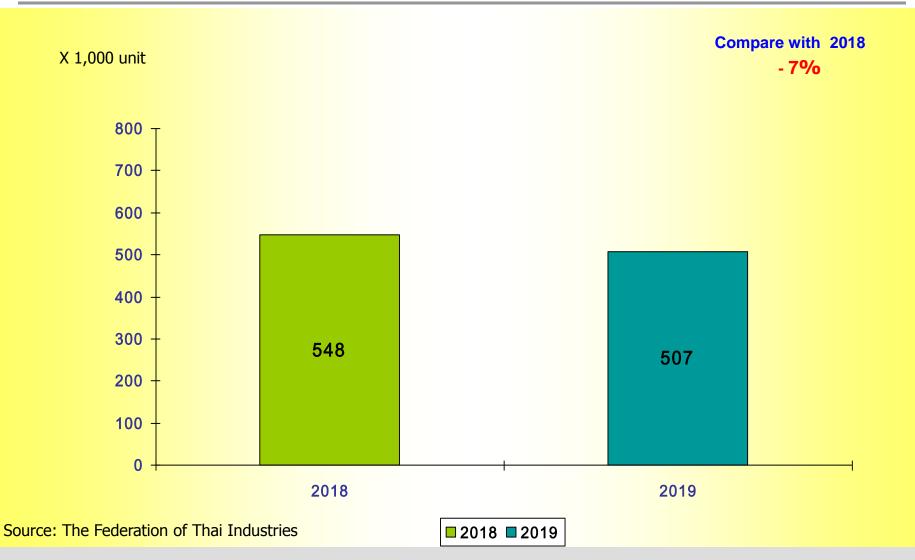


4W Market Sale (Domestic & Export) (April 2018 – September 2019)



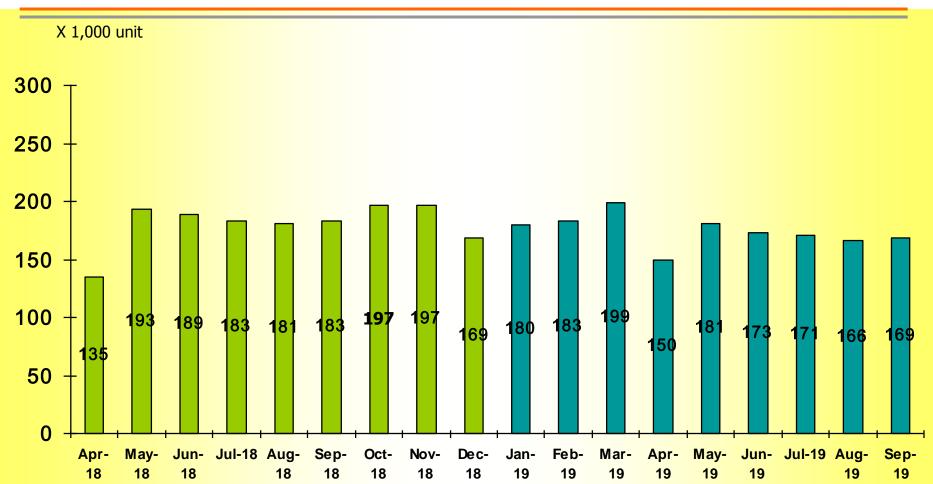


4W Production (July – September 2019)



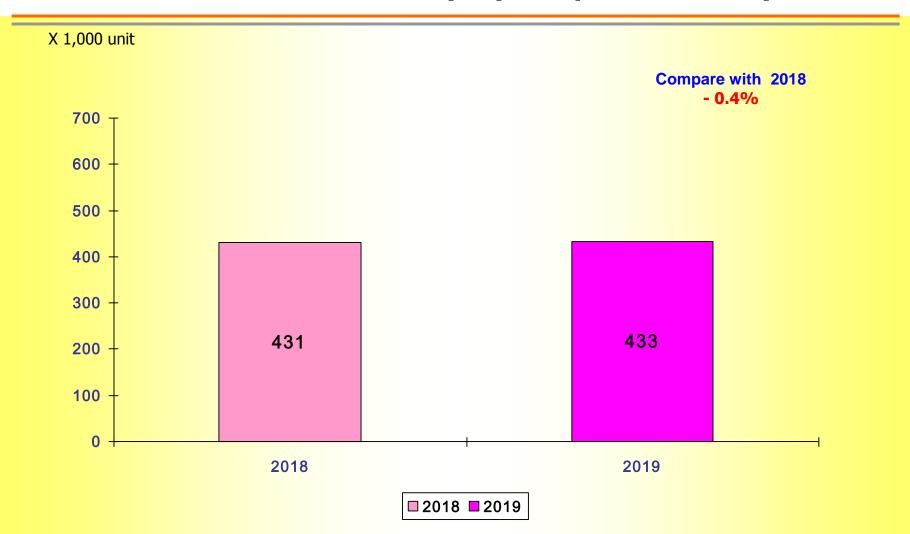


4W Production (By Month) (April 2018 – September 2019)



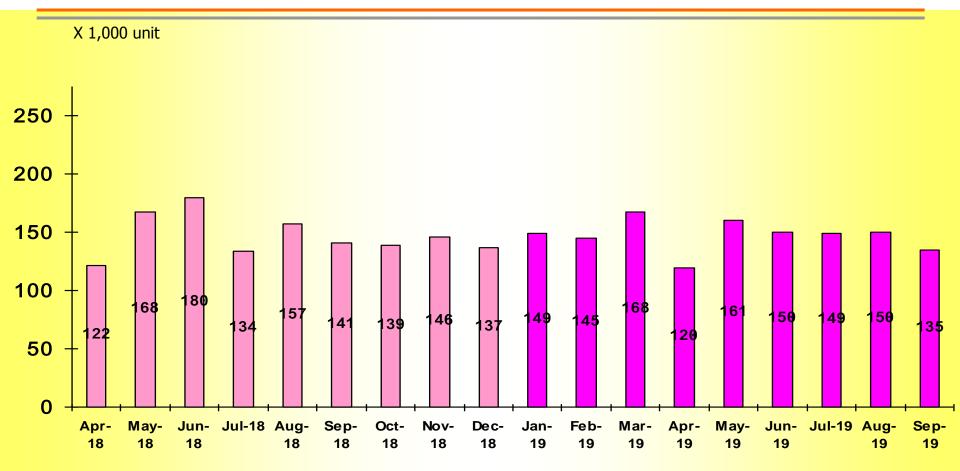


2W Sales - Domestic (July – September 2019)



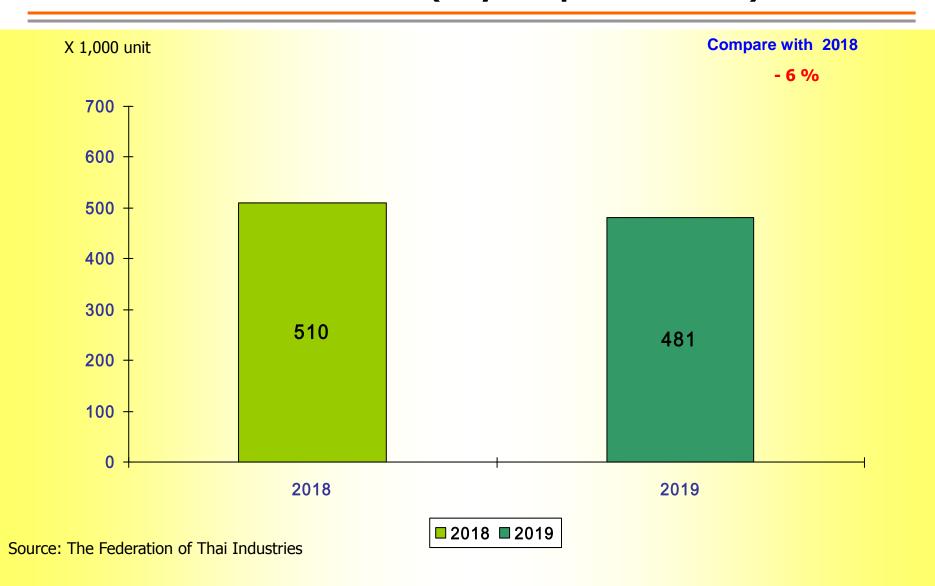


2W Sale (By Month) April 2018 – September 2019



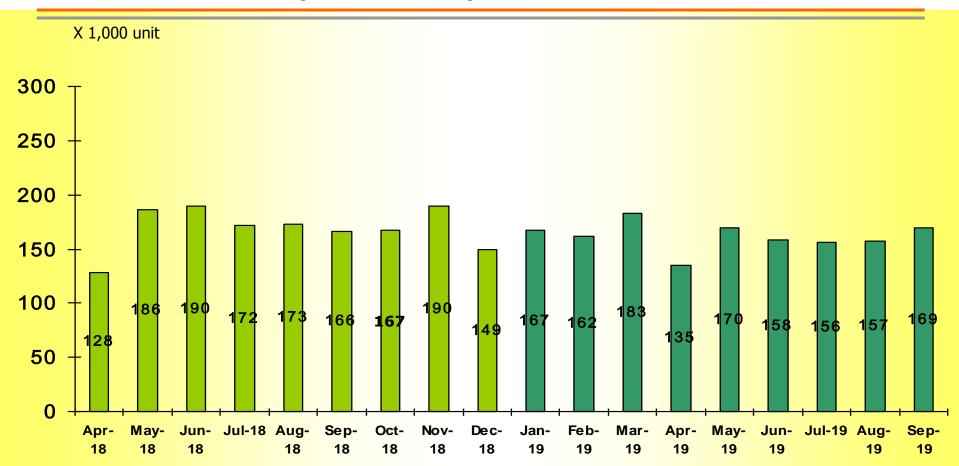
Market Trend

2W Production (July – September 2019)





2W Production (By Month) April 2018 – September 2019





Agenda

- 1. Market Trend 2019 (July September)
- 2. The 2nd Quarterly 2019 Financial Statement
- 3. New Product



Statement of Financial Position

The Equity Method	30 September 2019 MB)	31 March 2019 MB)	Change %)
Current Assets	7,779.99	9,033.80	-13.88
Non Current Asset	11,592.53	10,220.70	13.42
Total Assets	19,372.51	19,254.50	0.61
Current Liabilities	2,661.25	2,883.11	-7.70
Non Current Liabilities	514.28	404.84	27.03
Total Liabilities	3,175.53	3,287.94	-3.42
Shareholders' Equity	16,196.98	15,966.56	1.44
Total Liabilities and Shareholders' Equity	19,372.51	19,254.50	0.61

THAI STANLEY ELECTRIC PUBLIC COMPANY LIMITED



Statement of Income

The Three Month Period

The Equity Method		30 September 2018	Change
	MB)	M(B)	%)
Sales	4,086.56	3,586.25	13.95
Cost of sales	3,335.92	2,938.55	13.52
Gross Profit	750.65	647.70	15.89
Selling and Administrative expenses	243.49	233.52	4.27
Other Income	132.39	116.25	13.88
Share of profit from investments in associates	67.64	83.16	-18.66
Profit before income tax	707.18	613.58	15.25
Net profit for the period	599.48	504.69	18.78

THAI STANLEY ELECTRIC PUBLIC COMPANY LIMITED

The 2 nd (Quarterly	2019	Financial	Statement

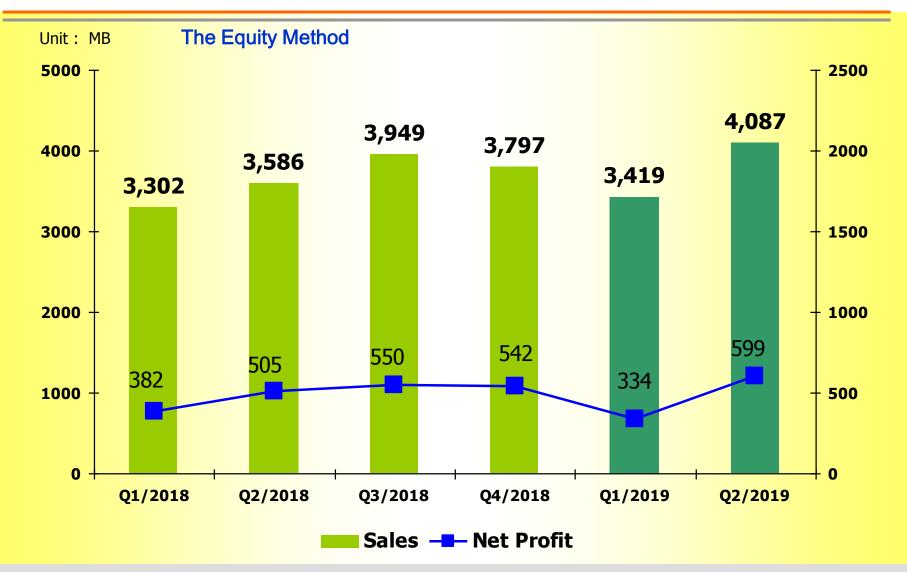
Statement of Income



The Six Month Period	1 st Half 2019	1 st Half 2018	
The Equity Method	30 September 2019	30 September 2018	Change
	MB)	M B)	%)
Sales	7,505.24	6,888.59	8.95
Cost of sales	6,228.90	5,664.78	9.96
Gross Profit	1,276.33	1,223.80	4.29
Selling and Administrative expenses	489.15	454.83	7.55
Other Income	186.16	164.18	13.39
Share of profit from investments in associates	147.12	154.72	- 4.91
Profit before income tax	1,120.47	1,087.86	3.00
Net profit for the period	933.53	886.67	5.28



Analysis by Quarterly



THAI STANLEY ELECTRIC PUBLIC COMPANY LIMITED



Statement of Cash Flows

The Equity Method	30 September 2019 MB)	30 September 2018 MB)
Net Cash received from Operating Activi	ties 1,09	5.17 1,249.10
Net Cash used in Investing Activities	(885	(1,734.29)
Net Cash used in Financing Activities	(631	.62) (536.37)
Net increasedecreasesash / Cash equiv	alents (422	<mark>15</mark>) (1,021.56)
Cash / Cash equivalents at beginning of the period	1,67	2.00 2,012.03
Effects of Exchange rate changes	(1	.00) 0.20
Cash / Cash equivalents at end of the period	1,24	8. <mark>85</mark> 990.67



Agenda

- 1. Market Trend 2019 (July September)
- 2. The 2nd Quarterly 2019 Financial Statement
- 3. New Product

MITSUBISHI – PAJERO SPORT





Head Combination Lamp







Disclaimer



This slides contain statements that constitute forward-looking statements, plans for the Future, management targets, etc. relating to the Company and its subsidiaries. These forward-looking statements are base on current assumptions of future events and trends, which may be incorrect and are subject to risks and uncertainties.

Actual result may differ materially from those in such forward-looking statements as a result of various factors.

Unless otherwise noted, the financial data contained in these materials are presented under Thai Accounting Standards (TAS). The company disclaims any obligation to update or to announce any revision to forward-looking statements to reflect future events or developments.

Information concerning financial institutions other than the company and its subsidiaries are base on publicly available information.

These materials do not constitute an invitation or solicitation of an offer to subscribe for or purchase any securities and neither this document nor anything contained herein shall form the basis for any contract or commitment whatsoever.

Contact Investor Relations



Download: The presentation files at

www.thaistanley.com/Investor Relations/Analyst Meeting Presentation

For further questions, please contact:

Ms.Rattanaporn Boonwong: Investor Relations

Tel: 662-581-5462-3 (10 lines) ext. 1164

Fax: 662-581-5397

E-mail: rattanaporn@stanley.co.th