

WELCOME

Q1/2018 Operation Result Meeting

Apichart Lee-issaranukul

August 6, 2018

THAI STANLEY ELECTRIC PUBLIC COMPANY LIMITED

The completely integrated manufacturer of world class automotive lighting

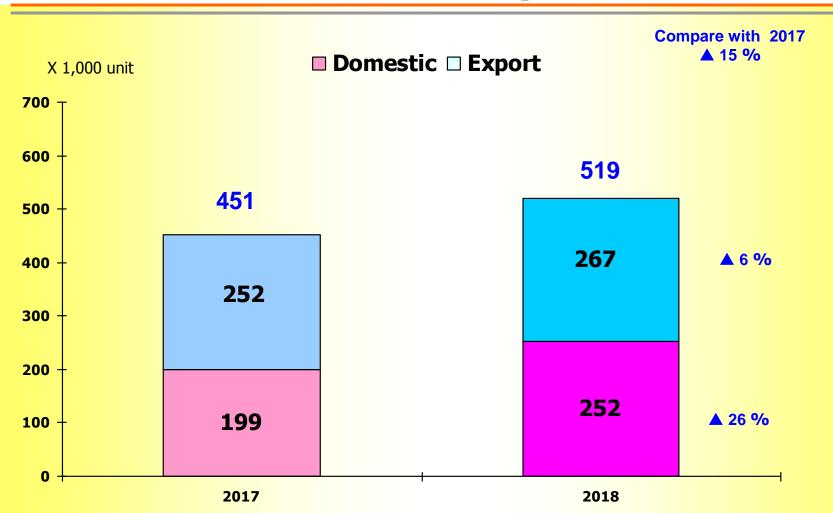


Agenda

- 1. Market Trend 2018 (April June)
- 2. The 1st Quarterly 2018 Financial Statement
- 3. New Product

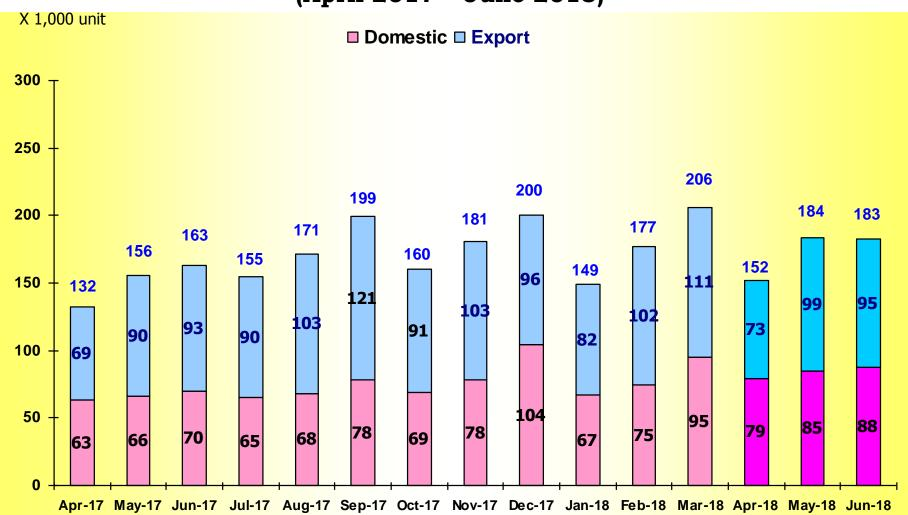


4W Market Sale 2018 June) Domestic & Export



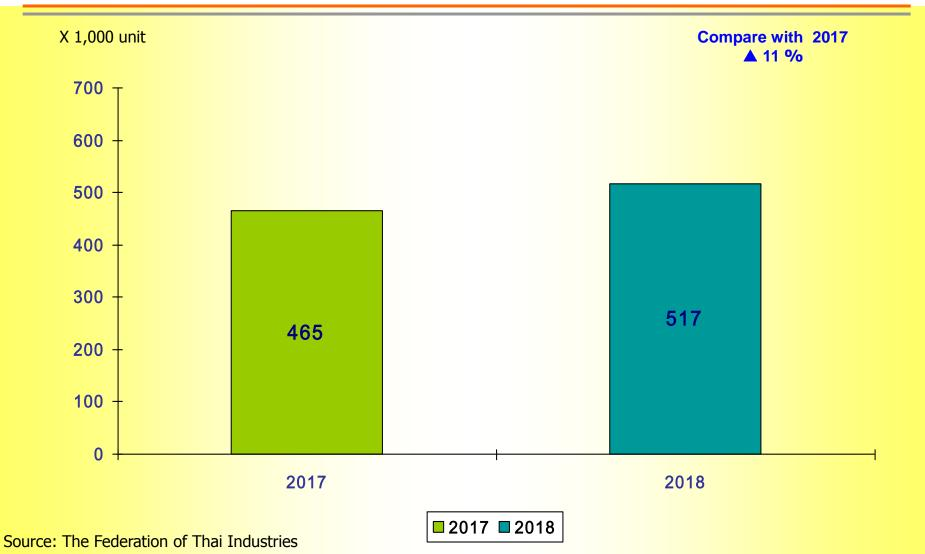


4W Market Sale (Domestic & Export) (April 2017 – June 2018)



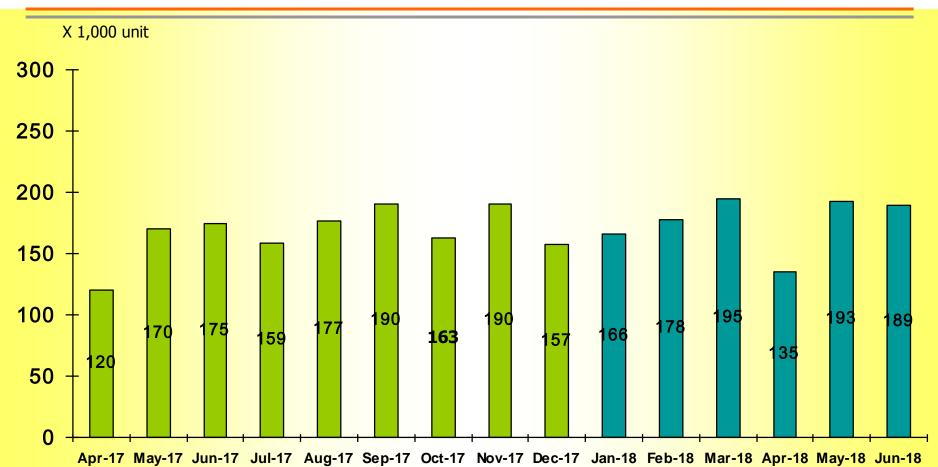


4W Production (April – June 2018)



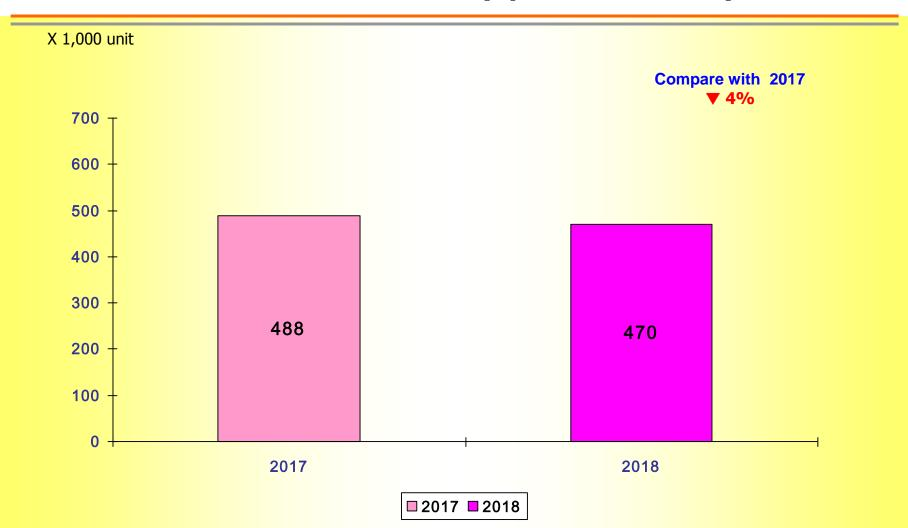


4W Production (By Month) (April 2017 – June 2018)



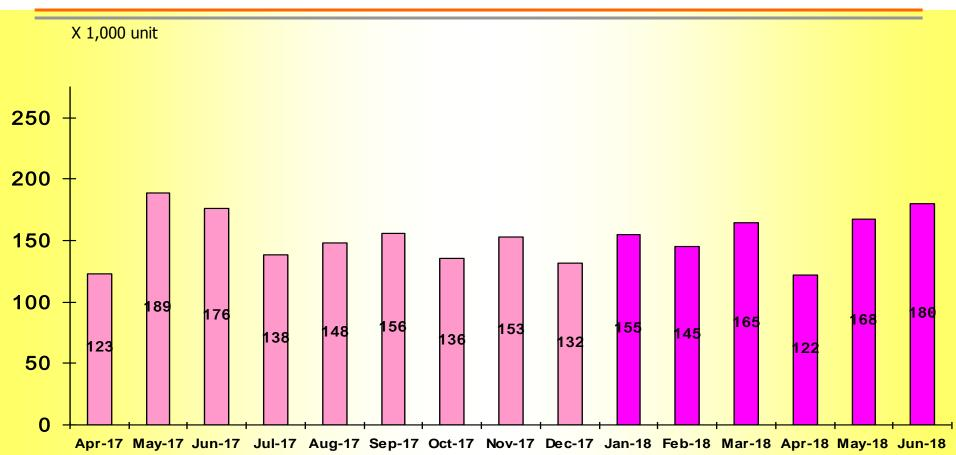


2W Sales - Domestic (April – June 2018)



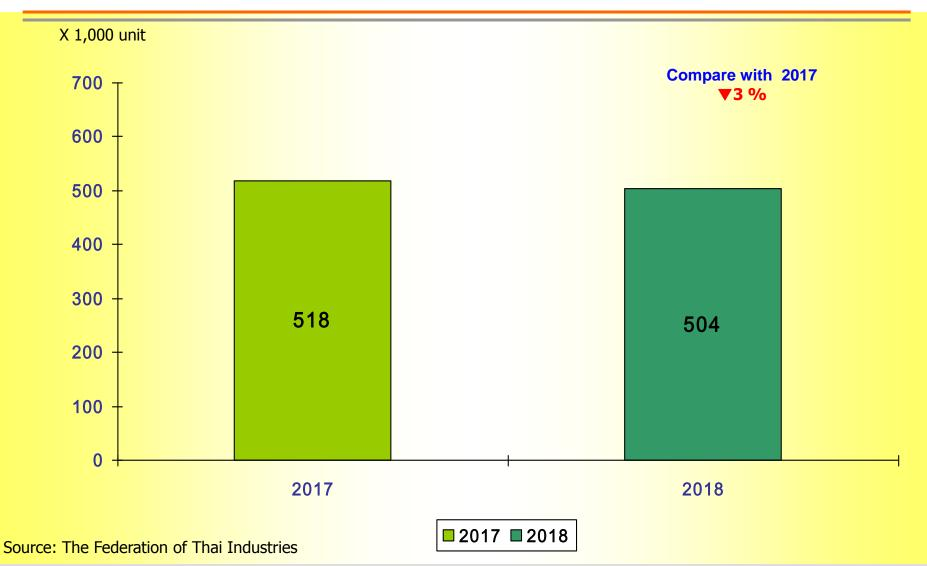


2W Sale (By Month) April 2017 – June 2018



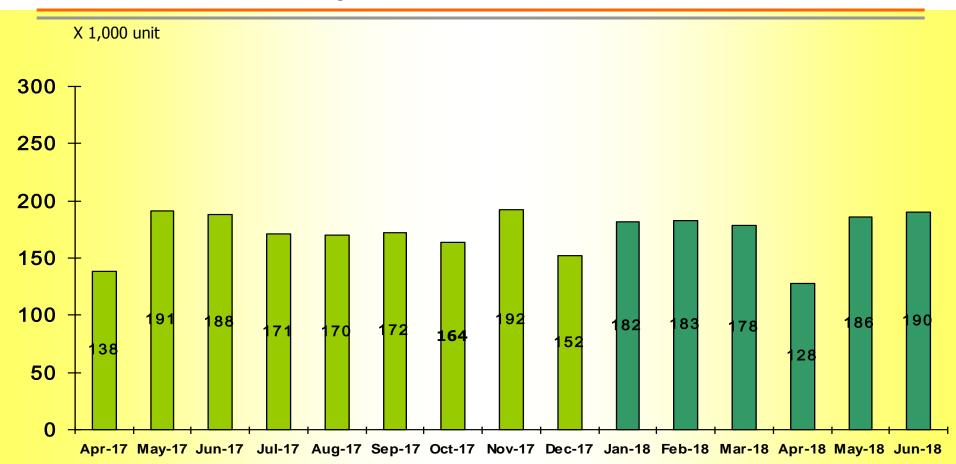


2W Production (April – June 2018)





2W Production (By Month) April 2017 – June 2018





Agenda

- 1. Market Trend 2018 (April June)
- 2. The 1st Quarterly 2018 Financial Statement
- 3. New Product

17,603.89

16,938.77

3.93

THAI STANLEY ELECTRIC PUBLIC COMPANY LIMITED

Total Liabilities and

Shareholders' Equity

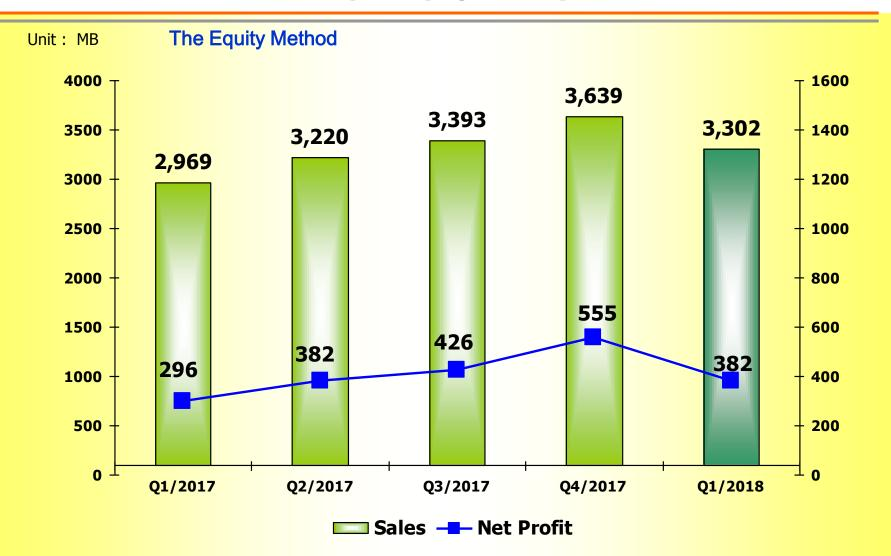


Statement of Income

The Equity Method	30 June 2018 MB)	30 June 2017 M/B)	Change %)
Sales	3,302.33	2,968.55	11.24
Cost of sales	2,726.23	2,517.97	8.27
Gross Profit	576.10	450.58	27.86
Selling and Administrative expenses	224.18	201.73	11.13
Share of profit from investments in associates	71.56	72.84	1(.76)
Profit before income tax	474.29	367.53	29.05
Net profit for the period	381.98	295.54	29.25



Analysis by Quarterly





Statement of Cash Flows

The Equity Method	30 June 2018 MB)	31 June 2017 M B)
Net Cash received from Operating Activities	766.86	545.80
Net Cash received fromu(sed in) Investing Activities	1(,554.27)	242.60
Net increasedecrease)n cash and Cash equivalents	7(87.40)	788.41
Cash and Cash equivalents at beginning of the period	2,012.03	1,085.63
Effects of Exchange rate changes	6.08	Q .45)
Cash / Cash equivalents at end of the period	1,230.71	1,873.59



Agenda

- 1. Market Trend 2017 (April June)
- 2. The 1st Quarterly 2017 Financial Statement
- 3. New Product

HONDA - CLICK 150i





Disclaimer



This slides contain statements that constitute forward-looking statements, plans for the Future, management targets, etc. relating to the Company and its subsidiaries. These forward-looking statements are base on current assumptions of future events and trends, which may be incorrect and are subject to risks and uncertainties.

Actual result may differ materially from those in such forward-looking statements as a result of various factors.

Unless otherwise noted, the financial data contained in these materials are presented under Thai Accounting Standards (TAS). The company disclaims any obligation to update or to announce any revision to forward-looking statements to reflect future events or developments.

Information concerning financial institutions other than the company and its subsidiaries are base on publicly available information.

These materials do not constitute an invitation or solicitation of an offer to subscribe for or purchase any securities and neither this document nor anything contained herein shall form the basis for any contract or commitment whatsoever.

Contact Investor Relations



Download: The presentation files at

www.thaistanley.com/Investor Relations/Analyst Meeting Presentation

For further questions, please contact:

Ms.Rattanaporn Boonwong: Investor Relations

Tel: 662-581-5462-3 (10 lines), 662-977-9555 ext. 1164

Fax: 662-581-5397

E-mail: rattanaporn@stanley.co.th